Searching for dark photons at the LHeC and FCC-he

Monica D'Onofrio,^{1,*} Oliver Fischer,^{2,†} and Zeren Simon Wang^{3,4,‡}

¹Department of Physics, University of Liverpool Oliver Lodge,

Oxford Street, Liverpool L69 7ZE, United Kingdom

²Institute for Nuclear Physics, Karlsruhe Institute of Technology Hermann-von-Helmholtz-Platz 1,

D-76344 Eggenstein-Leopoldshafen, Germany

³Physikalisches Institut der Universität Bonn, Bethe Center for Theoretical Physics Nußallee 12, 53115 Bonn, Germany

⁴Asia Pacific Center for Theoretical Physics (APCTP), Headquarters San 31 Hyoja-dong,

Nam-gu, Pohang 790-784, Korea

(Received 30 September 2019; published 28 January 2020)

Extensions of the Standard Model (SM) gauge group with a new $U(1)_X$ predict an additional gauge boson. Through kinetic mixing with the SM photons featured by a coupling ϵ , the ensuing so-called dark photons γ' , which acquire mass as a result of the breaking of the gauge group $U(1)_X$, can interact with the SM field content. These massive dark photons can therefore decay to pairs of leptons, hadrons, or quarks, depending on their mass $m_{\gamma'}$. In this work, we discuss searches for dark photons in the mass range around and below 1 GeV at the LHeC and FCC-he colliders. The signal is given by the displaced decays of the long-lived dark photon into two charged particles. We discuss the impact of conceivable irreducible (SM and machine-related) backgrounds and different signal efficiencies. Our estimates show that the LHeC and FCC-he can test a domain that is complementary to other present and planned experiments.

DOI: 10.1103/PhysRevD.101.015020

I. INTRODUCTION

In the class of hidden sector theories, new particles are predicted to interact with the Standard Model (SM) field content via feebly coupled mediator particles. This class can be categorized via a small number of so-called "portals": the scalar, pseudoscalar, vector, and neutrino portals, within which the interacting mediator particle is given by a second Higgs boson, axion-like particles, dark photons (γ') , and heavy neutral leptons, respectively. In the case of the vector portal, a dark photon, kinetically mixed with the SM photon, is predicted as the gauge boson of an extra gauge group $U(1)_{x}$ [1–5]. Through, for instance, a SM-like Higgs mechanism, this hidden $U(1)_x$ gauge group is spontaneously broken, giving rise to a massive dark photon. As a result of the kinetic mixing, dark photons are coupled to the SM electromagnetic current in the same way as the SM photons are, except that this coupling is suppressed by a small mixing angle. Another consequence of

oliver.fischer@mpi-hd.mpg.de

this mixing is that the SM quarks and charged leptons acquire a millicharge under the new gauge group. Depending on their mass, dark photons have different decay channels. For a mass smaller than $2m_e$ the only viable decay channel is into three photons. For larger masses, as considered in this work, decays to pairs of charged leptons, quarks, or mesons become kinematically allowed and are dominant.

It is important to notice that the dark photon models presently studied in the literature can be categorized loosely into two classes: minimal and nonminimal. Models from the former class, so-called minimal models, consider only gauge mixing, and dark photons can be produced from decays of light mesons such as the pion and n, from bremsstrahlung processes, or directly from interactions of particle beams at colliders. An eminent example for models from the second class, so-called nonminimal models, is dark supersymmetry, where the dominant hidden-sector interactions with the SM can be given via a Higgs portal, and the dominant dark photon production can come from beyond-the-Standard-Model (BSM) Higgs decays. In general, the nonminimal setups feature additional particles that can participate in the production and decay of the dark photon, and search prospects hence depend strongly on the model assumptions. In this work, we focus on the minimal scenario.

The most stringent existing limits in the low-mass and low-coupling region are combinations from dark photon searches at the beam-dump experiments E141 [6],

Monica.D'Onofrio@cern.ch

^{*}zerensimon.wang@apctp.org

Published by the American Physical Society under the terms of the Creative Commons Attribution 4.0 International license. Further distribution of this work must maintain attribution to the author(s) and the published article's title, journal citation, and DOI. Funded by SCOAP³.

E774 [7], and one in Orsay [8]; the strongest constraints in the low-mass "large"-coupling regime ("large" denoting mixings of at least 10^{-3}) stem from the beam-dump experiment NA48 [9] and the electron-positron collider experiment *BABAR* [10]. For a detailed list of experimental searches for dark photons, see for instance Ref. [11] and references therein. In Ref. [12], both a summary of present and future bounds on dark photons and a recasting tool for different dark photon models are provided.

Dark photons are also being searched for in collider experiments, with LHCb targeting minimal models while ATLAS and CMS are mostly considering nonminimal ones. The CMS Collaboration at the LHC searches for displaced dark photons in the context of dark supersymmetry models [13,14] requiring dark photon masses above the dimuon threshold, since the triggering is via the muons. The ATLAS experiment searches for prompt and displaced lepton jets of dark photons in SUSY-portal and Higgsportal models [15–17] considering both electron and muon final states. The LHCb experiment searches for both promptlike and long-lived dark photons, focusing on $\gamma' \rightarrow \mu\mu$ decays [18], and is also only sensitive to dark photon masses larger than $2m_{\mu}$, up to ~70 GeV.

Prospects for dark photon searches have been reported recently for several proposed collider and noncollider experiments and facilities. The low-mass range (0.01-1 GeV) is expected to be best covered by SHiP [19], by NA62 in dump mode [20], and by FASER at the ATLAS interaction point [21] in the very low-coupling regime $(\epsilon < 10^{-4})$. These are complemented by the LHCb upgrade [22,23] and Belle-II [24]. Future collider experiments (HL-LHC [25], CEPC [26], FCC-ee [27], FCC-hh [25], ILC500) have unique coverage in the high-mass range (> 10 GeV) down to $\epsilon \sim 10^{-4}$. Very recently, Ref. [28] updated the constraints of dark photons from NuCal and CHARM, and provided projections from the NA62, SeaQuest/DarkQuest, and LongQuest experiments. The so-far unstudied prospects for dark photon searches at future electron-proton colliders may provide new opportunities as well as complementary coverage. Compared to hadron colliders, the *ep* counterparts are characterised by a lower level of SM background, in particular from multijet production, allowing for larger signal-background ratio. The ep colliders also avoid the problem of synchrotron radiation that occurs typically in circular lepton colliders. The main downside, though, is the relatively smaller scattering cross section.

In this study, we focus on the Large Hadron electron Collider (LHeC) [29–31] and the Future Circular Collider in hadron-electron collision mode (FCC-he) [32,33] in search of displaced vertex signatures of dark photons. The LHeC makes use of the 7 TeV proton beam of the LHC and a 60 GeV electron beam to achieve a center-of-mass energy ~ 1.3 TeV with a total of 1 ab⁻¹ integrated luminosity, while the FCC-he would utilize the 50 TeV proton beam from the

FCC, resulting in a center-of-mass energy ~ 3.5 TeV, and is expected to reach 3 ab⁻¹ integrated luminosity. Details on the proposed detector layout and expected performance can be found, for instance, in Ref. [30].

II. THE MODEL

We give a brief introduction to the theory of dark photons in this section. The dark photons here considered, cf. Refs. [1–5], are light particles with mass in the MeV–GeV range and weakly coupled to the electrically charged SM particles. They are well motivated as portals to dark matter sectors, and they correspond to an extension of the SM gauge group by an additional (broken) gauge group $U(1)_X$, with the associated gauge field X_{μ} coupled to the SM hypercharge gauge field B_{μ} through kinetic mixing. Equivalently speaking, the Lagrangian of the model includes a kinetic term proportional to $X_{\mu\nu}F^{\mu\nu}$, mixing the Abelian gauge bosons, where $X_{\mu\nu}$ and $F^{\mu\nu}$ are the fieldstrength tensors of the $U(1)_X$ and the SM hypercharge gauge fields X_{μ} and B_{μ} , respectively.

After applying a field redefinition to get rid of the kinetic mixing term $X_{\mu\nu}F^{\mu\nu}$, we obtain the following term in the Lagrangian that gives rise to interactions between the dark photon field A' and the SM fermion f:

$$\mathcal{L} \supset -\sum_{f} \bar{f} \, \epsilon e q_f \mathcal{A}' f, \tag{1}$$

with the electric charge q_f of the fermion in the units of e. As the additional $U(1)_X$ group is assumed to be broken (through some spontaneous breaking mechanism), the new gauge boson, a dark photon labeled with γ' , is expected to be massive; i.e., $m_{\gamma'} \neq 0$. The operators in Eq. (1) set the coupling strength between the dark photon and the SM fermions to be $eq_f e$. Depending on the mass of the dark photon, there are various decay modes into a pair of leptons, multiple hadrons, or quarks. The partial decay width of the dark photon into a single pair of charged leptons can be expressed with the following formula:

$$\Gamma(\gamma' \to l^+ l^-) = \frac{1}{3} \alpha_{\text{QED}} m_{\gamma'} \epsilon^2 \sqrt{1 - \frac{4m_l^2}{m_{\gamma'}^2}} \left(1 + \frac{2m_l^2}{m_{\gamma'}^2}\right), \quad (2)$$

where $\alpha_{\text{QED}} \sim 1/137$ is the QED fine-structure constant and m_l represents the mass of the lepton l ($l = e, \mu, \tau$). We follow Ref. [34] and compute the total decay width of the dark photon via its partial decay width to a pair of electrons and the branching ratio BR($\gamma' \rightarrow e^-e^+$):

$$\Gamma_{\text{total}}(\gamma') = \frac{\Gamma(\gamma' \to e^- e^+)}{\text{BR}(\gamma' \to e^- e^+)}.$$
(3)

We extract from Ref. [35] the branching ratio of the dark photon into an electron pair as a function of the dark photon mass. In order to perform Monte Carlo (MC) simulation, we employ the model file "Hidden Abelian Higgs Model" provided in the FeynRules [36,37] model database, which was programmed according to the model description given in Ref. [38].

III. ANALYSIS AND RESULTS

The dark photon production process in electron-proton collisions is shown via the corresponding Feynman diagrams in Fig. 1, while the production cross section, divided by ϵ^2 , as a function of $m_{\gamma'}$, is shown in Fig. 2. The cross section is shown for two different transverse momentum cuts on the final-state hadron, which puts a corresponding lower limit on the momentum transfer between the electron and proton (labeled with Q^2). This is important, as we limit ourselves to the deep inelastic scattering (DIS) regime, which means that the squared momentum transfer has to be much larger than the proton mass: $Q^2 \gg m_p^2 \simeq 1 \text{ GeV}^2$. In practice we require a minimal transverse momentum of the final state parton of 5 GeV or 10 GeV, which sets a minimum value for Q. It is worthy of note that other production mechanisms exist-e.g., deep virtual Compton scattering (DVCS) and Bethe-Heitler-like processes (cf. e.g., Ref. [39])—where the momentum transfer is sufficiently small to allow electron-proton instead of electron-parton scattering. The former (latter) process is expected to have a comparable (larger) cross section and results in larger (smaller) angles for the γ' emission. We expect that these processes could potentially increase the signal strength. Nonetheless, a quantitative statement requires a dedicated analysis, which is beyond the scope of this paper.

The signal is given by the process $e^-p \rightarrow e^-X\gamma'$, where X denotes the final-state hadrons, and the dark photon γ' decays into two charged fermions or mesons. This process is shown schematically in Fig. 3. In general, in collisions with low momentum transfer, the scattering angles of the electron and X are small compared to the respective beams. Therefore, the electron and proton beams are used to define the backward and forward hemispheres of the detector, which are optimized for low-energy electromagnetic radiation and high-energy hadrons, respectively.

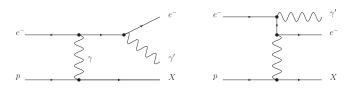


FIG. 1. Feynman diagrams for the dark photon production processes in electron-proton collisions. Here p and X denote a parton from the beam proton before and after the scattering process, respectively.

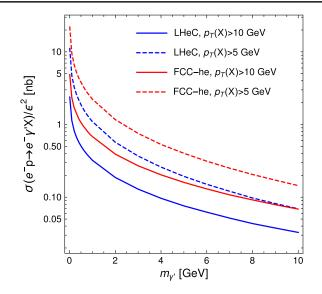


FIG. 2. Production cross section for dark photons, via the process $e^-p \rightarrow e^-\gamma' X$, with X denoting a number of hadrons. The dashed and solid lines represent the lower transverse momentum cut on X at 5 and 10 GeV, respectively.

Characteristic for the DIS production process of the dark photon are the small scattering angles of the deflected electron and parton from the beam interaction, which are, however, still within the geometric acceptance of the LHeC and FCC-he detectors. The γ' is typically emitted from the electron and has a very small emission angle. Exemplars for the η and momentum distributions of the dark photon are shown for three different masses in Fig. 4. Therein, the solid and dashed lines denote the LHeC and FCC-he, respectively. The typical acceptances are $-4.3 < \eta < 4.9$ $(-5.0 < \eta < 5.2)$ for electrons and muons, and η up to 5 (5.5) for jets at the LHeC (FCC-eh). In practice, we implemented a cut on the pseudorapidity of each particle species as $|\eta| < 4.7$. It is interesting to note that the difference for the two distributions between the two colliders is tiny; we interpret this as a consequence of the process to be more sensitive to the electron beam parameters and to prefer small momentum transfer. We find in our numerical simulation that the decay products, the fermion pair, carry a low momentum, and a transverse momentum that is roughly twice the dark photon mass. For $m_{\gamma} > 10$ MeV, the resulting transverse momentum together with the magnetic field in the detector with B = 3.5 T yields a gyroradius of order 10 cm for electrons, which is larger than the radius of the beam pipe.¹

¹In order to perturb the proton beam as little as possible, the electron beam is bent very strongly by the focusing magnets, which gives rise to a radiation fan that affects the symmetry of the beam pipe; its radius is 2.2 cm on three sides and 11 cm in the direction of the radiation fan. Since the radiation does not give rise to secondary vertices, we do not take this asymmetry into account in our computation.

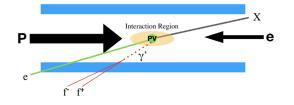


FIG. 3. Sketch of the signal signature of a displaced dark photon decay. The proton (electron) beam is denoted by the larger (smaller) arrow from left to right (from right to left). The position of the primary vertex is inferred from the hadronic final state X and the scattered electron e. From the primary vertex (labeled "PV") inside the interaction region, the dark photon γ' emerges and decays after some finite distance into the two charged particles f^+ and f^- .

The charged fermions and mesons from the dark photon decay are thus expected to enter the detector and spiral along the beam pipe close to the scattered electron. The flight length of the charged particle pair, given by distance between the secondary vertex and the backward calorimeter, allows for several centimeters of separation between the lepton and the antilepton.

Possible backgrounds for dark photon masses below the muon production threshold could arise from real lowenergy photons, produced, for instance, via Bethe-Heitler or DVCS processes, with the photon interacting with the detector material or the beam pipe. This could give rise to electron-positron pairs with similar kinematic properties to our process. In this kind of background, however, the secondary vertex is expected to coincide with the known location of the detector material or the beam pipe, and we assume that they can be safely rejected on these grounds. Possible backgrounds for larger dark photon masses might arise from long-lived mesons, such as K_S , K_L , and Λ baryons, with lifetimes of about 3 cm, 15 m, and 8 cm, respectively, which are expected to decay far away from the interaction point. Moreover, hadronic activity is aligned with the proton beam and propagates mostly into the forward hemisphere of the detector, and their primary decay channels are only marginally consistent with our signal signature, and their masses are well known, such that we expect that they can be vetoed efficiently without much loss of signal efficiency. Cosmic or other machine-related backgrounds are not expected to be relevant as long as they do not point to the primary vertex.

As shown schematically in Fig. 3, the primary vertex of the signal can be inferred from the scattered electron and the hadrons, and the secondary vertex can be inferred from the spiraling charged particles. The projected experimental resolution for the vertexing is between 10 μ m and 100 μ m, where the larger value is relevant for particle tracks with smaller energy and angles. For concreteness and to be conservative, we assume that decays of the dark photon that have a displacement of at least 200 μ m from the primary vertex can be detected and are free of background. The expected number of dark photon decays with a given displacement can be quantified with

$$N_{dv}(\sqrt{s}, \mathcal{L}, m_X, \epsilon)$$

$$= \sigma(M, \epsilon)\mathcal{L}$$

$$\times \int D(\vartheta, \gamma) P_{dv}(x_{\min}(\vartheta), x_{\max}(\vartheta), \Delta x_{lab}(\tau, \gamma)) d\vartheta d\gamma.$$
(4)

In this equation, σ labels the production cross section for dark photons at the ep collider, \mathcal{L} denotes the integrated luminosity, $D(\vartheta, \gamma)$ is the probability distribution for γ' with the Lorentz boost γ and the angle ϑ between its momentum and the beam axis, P_{dv} is the probability distribution of a displaced decay, and Δx_{lab} denotes the mean decay length of the dark photon in the laboratory frame. The proper lifetime τ is obtained from the total decay width, which may be calculated with Eqs. (2) and (3). The probability of

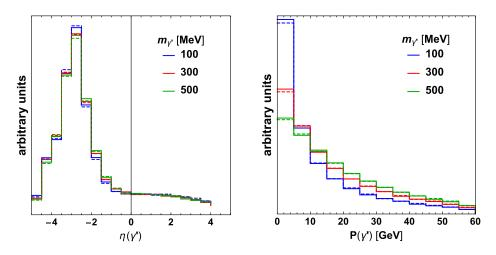


FIG. 4. Dark photon distributions for eta (left) and momentum (right) at the LHeC (solid lines) and at the FCC-he (dashed lines). The colored lines are labeled according to the dark photon mass, m_{γ} in MeV. For this plot, $P_T(X) > 5$ GeV is enforced. The scale is linear.

a displacement from the primary vertex with $x_{\min} \le \Delta x_{\text{lab}} \le x_{\max}$ is given by

$$P_{\rm dv} = \operatorname{Exp}\left(\frac{-x_{\rm min}}{\Delta x_{\rm lab}}\right) - \operatorname{Exp}\left(\frac{-x_{\rm max}}{\Delta x_{\rm lab}}\right). \tag{5}$$

The dark photon lifetime is typically too small for its displaced decay to take place outside the beam pipe. We thus consider the displacements to be visible if they are larger than $x_{\min} = 200 \ \mu m$, corresponding to the tracking resolution, and $x_{\max} = \infty$. In the laboratory frame, the displacement is governed by the mean decay length:

$$\Delta x_{\rm lab} = \tau_{\rm lab} |\vec{v}| = \sqrt{\gamma_{\gamma'}^2 - 1} \tau c, \qquad (6)$$

with *c* being the speed of light and $\gamma_{\gamma'} = \sqrt{1 + |\vec{p}|^2/M^2}$ being the Lorentz factor with the three-momentum in the laboratory frame \vec{p} . Equation (4) thus allows us to compute the total number of dark photon decays that occur with a displacement from the primary vertex of at least 200 μ m. The probability P_{dv} for a dark photon to decay within these distances depends on the proper lifetime τ of the dark photon and the corresponding Lorentz boost.

We simulate the kinematics for the γ' from the DIS production process with WHIZARD 2.6.4 [40,41] using the built-in PDF sets, extracting the momentum and angular distributions. For the parton from the incoming proton beam as well as the outgoing hadrons, we use up and down quarks and their antiparticles. This limitation on the light quarks leads to an underestimation of the production cross

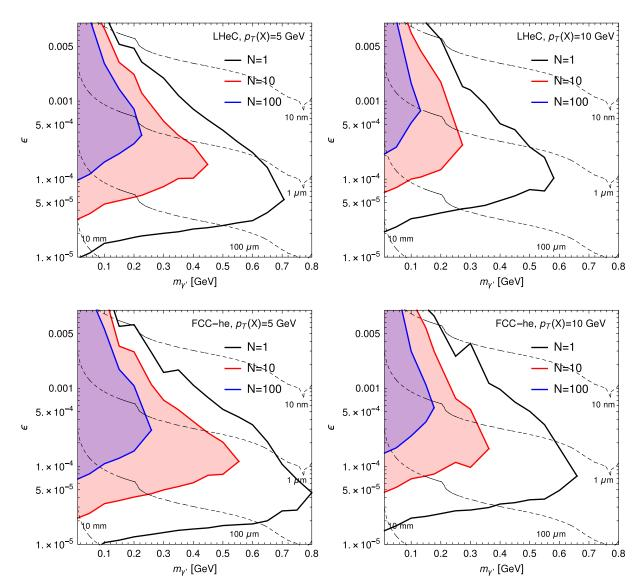


FIG. 5. Parameter space contours for a number N = 1, 10, 100 expected dark photon decays at the LHeC (top row) and the FCC-he (bottom row) for final-state hadron P_T cuts of 5 GeV (left column) and 10 GeV (right column). The black dashed lines denote isocontours for selected proper lifetimes. In this figure, zero background and 100% signal efficiency are assumed.

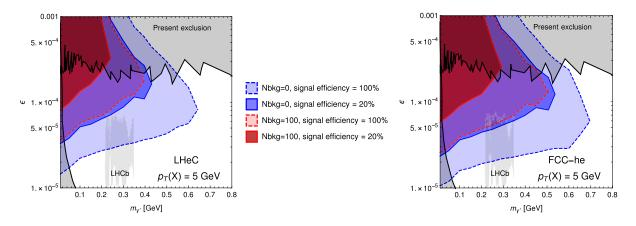


FIG. 6. Projected sensitivity of dark photon searches at the LHeC and FCC-he via displaced dark photon decays. The sensitivity contour lines are at the 90% confidence level and consider a transverse momentum cut on the final-state hadrons of 5 GeV. The blue and red areas denote the assumption of zero and 100 background events, respectively; the solid and dashed lines correspond to reconstruction efficiencies of 100% and 20%, respectively. The shaded gray area labeled with "LHCb" is currently being tested by the LHCb experiment [18]. See text for details.

section, which also has contributions from strange and charm quarks. We estimate that the increased production cross section will be O(10)% bigger, which renders our result somewhat conservative. We consider the benchmark masses $m_{\gamma'} = 10$ MeV and from 50 to 800 MeV in steps of 50 MeV.

First, we assume that a displaced decay of a dark photon into a pair of charged SM particles can be detected with 100% efficiency and that all the above mentioned background processes are reducible without further effect on the signal efficiency. We show the contour lines for N = 1, 10, and 100 expected dark photon decays at the LHeC and the FCC-he under this assumption in the four panels of Fig. 5.

The above assumption on the number of background events and signal efficiency is an optimistic approximation, and in a real experiment irreducible backgrounds may exist, the rejection of which, along with reconstruction losses and further detector effects, may affect the sensitivity of the experiment to the dark photon signature. To get an impression on how these effects modify our prediction for the exclusion power of the LHeC and the FCC-he, we show contour lines for four different hypotheses at the 90% confidence level (C.L.) in Fig. 6, for the LHeC and the FCC-he with total integrated luminosity of 1 ab^{-1} and 3 ab^{-1} , respectively. For the signal significance at 90% C.L. with zero background events, we require 2.3 and 11.5 events for signal and triggering efficiencies of 100% and 20%, respectively; similarly, for 100 background events, we require 14.1 and 70.4 signal events for efficiencies of 100% and 20%, respectively. The final exclusion sensitivity of the LHeC and the FCC-he for the considered number of background events is inside the colored area, depending on the real signal efficiency.

In Fig. 6, we consider final-state hadrons with transverse momentum of at least 5 GeV to ensure the DIS regime of the production process. Although they are very small,

we do not expect the momentum threshold of 5 GeV to pose a problem to the experimental analysis, since the final states (consisting of an electron with about 60 GeV, hadrons in the forward direction, and two low-energy leptons or mesons in the backward direction) all typically have scattering angles of a few degrees with respect to the beams, which are well within the geometric detector acceptance.

Also included in the figure are the present exclusion bounds on the dark photon, denoted by the gray area. The limits in the lower-left corner of the figure stem from dark photon searches at the beam-dump experiments E141 [6], E774 [7], one in Orsay [8], and the updated constraints from the NuCal experiment from Ref. [28]; the upper limits on the mixing are from the beam-dump experiment NA48 [9] and the electron-positron collider experiment BABAR [10]. Shown by the light gray region and labeled with "LHCb" is the region currently tested by the LHCb experiment in their search for long-lived particles [18]. A preliminary evaluation of the sensitivity to dark photons at the LHeC and FCC-he as presented in this paper had been reported in Ref. [42] (Fig. 8.16), wherein they are compared with the potential sensitivity of several other future facilities, illustrating how electron-proton colliders offer a complementary coverage in a low-mass and intermediate coupling regime.

It is important to realize that in particular, the final-state electrons are very difficult to test in any other present and future experiment for masses below the dimuon production threshold. Electron-proton colliders will offer an excellent coverage for dark photon masses around 0.2 GeV and mixing above 10^{-5} .

IV. CONCLUSIONS

Extending the SM gauge group with an additional $U(1)_X$ factor gives rise to a dark photon that interacts with the SM fermions via kinetic mixing. The interaction strength is

governed by the mixing parameter ϵ , which also leads to dark photon decays into pairs of leptons, hadrons, or quarks. In this article, we have estimated the prospect for a dark photon search at the LHeC and FCC-he via its displaced decays into two charged SM particles and for a mass range 10 MeV $\leq m_{\gamma'} \leq 0.7$ GeV. Under the assumption that unknown backgrounds are completely reducible and can be suppressed without much loss of signal efficiency, we found that nonobservation of a signal at the LHeC (FCC-he) can exclude dark photons in the considered mass range with kinetic mixing ϵ larger than about 2×10^{-5} (10⁻⁵) when considering final-state hadrons with transverse momentum above 5 GeV. This complements existing searches and search strategies for dark photons in this mass range, which usually probe mixings either much below these numbers, or above 10^{-3} . It also complements forecasted sensitivities at future colliders, which cover mostly the large-mass, largecoupling regime, and also the low-mass, very low-coupling sensitivity of beam-dump or fixed-target experiments, or external LHC detectors such as FASER. The electron-proton colliders would therefore offer a complementary coverage in a low-mass and intermediate coupling regime.

ACKNOWLEDGMENTS

We thank Florian Domingo, Herbi Dreiner, Ahmed Hammad, and Max Klein for useful discussions. Z. S. W. is supported by the Sino-German DFG Grant No. SFB CRC 110 "Symmetries and the Emergence of Structure in QCD," the Ministry of Science, ICT & Future Planning of Korea, the Pohang City Government, and the Gyeongsangbuk-do Provincial Government through the Young Scientist Training Asia-Pacific Economic Cooperation program of APCTP. O.F. received funding from the European Unions Horizon 2020 research and innovation program under the Marie Sklodowska-Curie Grant Agreement No. 674896 (Elusives). M. D. acknowledges the support of STFC, United Kingdom.

- [1] L. B. Okun, Zh. Eksp. Teor. Fiz. 83, 892 (1982) [Sov. Phys. JETP 56, 502 (1982)], http://www.jetp.ac.ru/cgi-bin/e/ index/e/56/3/p502?a=list.
- [2] P. Galison and A. Manohar, Phys. Lett. 136B, 279 (1984).
- [3] B. Holdom, Phys. Lett. 166B, 196 (1986).
- [4] C. Boehm and P. Fayet, Nucl. Phys. B683, 219 (2004).
- [5] M. Pospelov, Phys. Rev. D 80, 095002 (2009).
- [6] E. M. Riordan et al., Phys. Rev. Lett. 59, 755 (1987).
- [7] A. Bross, M. Crisler, S. H. Pordes, J. Volk, S. Errede, and J. Wrbanek, Phys. Rev. Lett. 67, 2942 (1991).
- [8] M. Davier and H. N. Ngoc, Phys. Lett. B 229, 150 (1989).
- [9] J. R. Batley *et al.* (NA48/2 Collaboration), Phys. Lett. B 746, 178 (2015).
- [10] J. P. Lees *et al.* (BABAR Collaboration), Phys. Rev. Lett. 113, 201801 (2014).
- [11] M. Bauer, P. Foldenauer, and J. Jaeckel, J. High Energy Phys. 07 (2018) 094.
- [12] P. Ilten, Y. Soreq, M. Williams, and W. Xue, J. High Energy Phys. 06 (2018) 004.
- [13] CMS Collaboration, CERN Report No. CMS-PAS-HIG-18-003, 2018.
- [14] CMS Collaboration, CERN Report No. CMS-PAS-FTR-18-002, 2018.
- [15] G. Aad *et al.* (ATLAS Collaboration), J. High Energy Phys. 02 (2016) 062.
- [16] G. Aad *et al.* (ATLAS Collaboration), J. High Energy Phys. 11 (2014) 088.
- [17] ATLAS Collaboration, CERN Report No. ATLAS-CONF-2016-042, 2016.
- [18] R. Aaij *et al.* (LHCb Collaboration), Phys. Rev. Lett. **120**, 061801 (2018).
- [19] M. Anelli et al. (SHiP Collaboration), arXiv:1504.04956.

- [20] G. Lanfranchi (NA62 Collaboration), Proc. Sci., ALPS2018 (2018) 010.
- [21] A. Ariga *et al.* (FASER Collaboration), Phys. Rev. D 99, 095011 (2019).
- [22] P. Ilten, J. Thaler, M. Williams, and W. Xue, Phys. Rev. D 92, 115017 (2015).
- [23] P. Ilten, Y. Soreq, J. Thaler, M. Williams, and W. Xue, Phys. Rev. Lett. **116**, 251803 (2016).
- [24] E. Kou *et al.* (Belle-II Collaboration), Prog. Theor. Exp. Phys. **2019**, 123C01 (2019).
- [25] D. Curtin, R. Essig, S. Gori, and J. Shelton, J. High Energy Phys. 02 (2015) 157.
- [26] J. B. Guimarães da Costa *et al.* (CEPC Study Group), arXiv: 1811.10545.
- [27] M. Karliner, M. Low, J. L. Rosner, and L. T. Wang, Phys. Rev. D 92, 035010 (2015).
- [28] Y. D. Tsai, P. deNiverville, and M. X. Liu, arXiv:1908 .07525.
- [29] J. B. Dainton, M. Klein, P. Newman, E. Perez, and F. Willeke, J. Inst. 1, P10001 (2006).
- [30] J. L. Abelleira Fernandez *et al.* (LHeC Study Group), J. Phys. G **39**, 075001 (2012).
- [31] M. Klein, Future deep inelastic scattering with the LHeC, in From My Vast Repertoire... (World Scientific, Singapore, 2018), pp. 303–347.
- [32] A. Abada *et al.* (FCC Collaboration), Eur. Phys. J. C 79, 474 (2019).
- [33] A. Abada *et al.* (FCC Collaboration), Eur. Phys. J. Spec. Top. **228**, 755 (2019).
- [34] M. Buschmann, J. Kopp, J. Liu, and P. A. N. Machado, J. High Energy Phys. 07 (2015) 045.
- [35] M. Raggi and V. Kozhuharov, Riv. Nuovo Cimento 38, 449 (2015).

- [36] A. Alloul, N. D. Christensen, C. Degrande, C. Duhr, and B. Fuks, Comput. Phys. Commun. 185, 2250 (2014).
- [37] C. Degrande, C. Duhr, B. Fuks, D. Grellscheid, O. Mattelaer, and T. Reiter, Comput. Phys. Commun. 183, 1201 (2012).
- [38] J. D. Wells, *Perspectives on LHC Physics*, edited by G. L. Kane and A. Pierce (World Scientific, Singapore, 2008), pp. 283–298.
- [39] M. Klein and R. Yoshida, Prog. Part. Nucl. Phys. 61, 343 (2008).
- [40] W. Kilian, T. Ohl, and J. Reuter, Eur. Phys. J. C 71, 1742 (2011).
- [41] M. Moretti, T. Ohl, and J. Reuter, arXiv:hep-ph/0102195.
- [42] R. K. Ellis et al., arXiv:1910.11775.