# Journal of Business Research

# From subsistence farming to agribusiness and nonfarm entrepreneurship: Does it improve economic conditions and well-being? --Manuscript Draft--

Manuscript Number:	JOBR-D-20-01902R4			
Article Type:	Full length article			
Keywords:	subsistence farming; Agribusiness; nonfarm entrepreneurship; well-being; poverty			
Corresponding Author:	George Saridakis, PhD Kent University Kent, UNITED KINGDOM			
First Author:	George Saridakis, PhD			
Order of Authors:	George Saridakis, PhD			
	Yannis Georgellis			
	Rebeca I. Muñoz Torres			
	Anne-Marie Mohammed			
	Robert Blackburn			
Manuscript Region of Origin:	UNITED KINGDOM			
Abstract:	In this paper, we use data from the 2015 Smallholder Survey to examine the impact of farming as a business (agribusiness) and nonfarm entrepreneurship (NFE) on household income and economic well-being in Uganda. We find that, in comparison to subsistence farming, engaging in agribusiness and NFE boosts household income and economic well-being, especially in rural areas with high poverty rates. Our research contributes to the literature by offering new evidence on the efficacy of entrepreneurial initiatives in the specific context of a developing country with a large rural and agricultural economy. In terms of policy, our analysis provides support for the promotion of agribusiness and NFE initiatives to reduce poverty and overcome disparities between urban and rural settings.			

Dear Editor,

My co-authors and I would like to thank you once more for recommending our article for publication in your prestigious journal.

Kindly note that the paper has been formatted according to the JBR style as requested and we trust that it is to your satisfaction.

We have also amended the title and included the highlights.

Please contact us if any further action is needed.

Once again, thank you very much for the excellent review process and we look forward to hearing from you.

Kind regards.

The authors

# From subsistence farming to agribusiness and nonfarm entrepreneurship: Does it improve economic conditions and well-being?

#### George Saridakis

Business School Kent University Kent CT2 7FS

G.Saridakis@kent.ac.uk

#### **Yannis Georgellis**

Business School Kent University Kent CT2 7FS

y.georgellis@kent.ac.uk

#### Rebeca I. Muñoz Torres

Westminster University
Department of Organisations, Economy and Society
London
NW1 5LS

R.Munoztorres@westminster.ac.uk

#### **Anne-Marie Mohammed**

Faculty of Social Sciences
The University of the West Indies
St. Augustine, Trinidad and Tobago

Anne-Marie.Mohammed@sta.uwi.edu

#### **Robert Blackburn**

University of Liverpool Management School Liverpool University Liverpool L69 3BX

Robert.Blackburn@liverpool.ac.uk

#### **Author Biography**

George Saridakis is Professor of Small Business and Entrepreneurship and Head of the Department of Marketing, Entrepreneurship and International Business at Kent Business School, UK. He holds a PhD in Economics from the University of Essex. George is interested in the area of small firms and entrepreneurship, with a further interest in the social media, illicit behaviour and supply chain linked to business performance and economic growth. His research typically uses cross-sectional, time-series and panel data approaches. He has published more than 60 journal articles. Most of his articles have appeared in top-rated journals listed as world-leading or internationally excellent/recognised, according to the Association of Business School (ABS) journal ranking list. He is also the author of several edited books, book chapters and official reports.

Yannis Georgellis is Professor of Management at Kent Business School, University of Kent, UK. Spanning across several disciplines, his research explores psychological aspects of decision-making processes within the general context of employee happiness, well-being, and engagement, and their impact on organisational performance. Yannis has published numerous articles in the areas of human resource management, organisational behaviour, applied psychology and behavioural economics. His work has appeared in such journals as Human Resource Management, Journal of Vocational Behavior, Journal of Public Administration Research and Theory, Economic Journal, British Journal of Management, Psychological Science, and Journal of Personality and Social Psychology, among others.

Rebeca I Muñoz Torres is a Senior Lecturer in Economics at Westminster Business School. Rebecca holds a first-class degree in Economics (UNAM), a postgraduate diploma in Mathematics Applied to Economics (UNAM), an M.Sc. in Quantitative Development Economics (Warwick) and a PhD in Economics (Leicester). She has published several papers in economic and management journals, including British Journal of Management, International Journal of Human Resource Management, The Annals of Regional Science, Journal of Common Market Studies, Journal of Economic Studies, Open Economies Review and The Manchester School, among others.

Anne-Marie Mohammed is a Lecturer in Economics and Head Designate, Department of Economics, Faculty of Social Sciences, The University of the West Indies, St. Augustine, Trinidad and Tobago. Anne-Marie attained her B.Sc. (First Class Honours), M.Sc. and Ph.D. degrees in (Economics) from The University of the West Indies, St. Augustine in 1997, 2000 and 2008 respectively. Her current research interests include industrial economics, economics of crime, economics of regulations and applied microeconomics. She has published several papers including publications in International Journal of Information Management, Technological Forecasting and Social Change, Information Technology and People, Journal of Family and Economic Issues and International Journal of Entrepreneurial Behavior & Research.

Robert Blackburn is Professor of Entrepreneurship at the University of Liverpool and Director of the Brett Centre for Entrepreneurship. He has undertaken research for private and public sector organisations, including the OECD, the European Commission and Parliament, various UK government departments and banks as well as support agencies. He is also Editor-in-Chief of the International Small Business Journal http://isb.sagepub.com/. Robert is an Academician of the National Academy of Social Sciences; a Trustee and Treasurer of the Society for the Advancement of Management Studies; a Fellow of the Royal Society of Arts, and is holder of the Queen's Award for Enterprise Promotion.

Your comment	Our response
This is a conditionally accepted paper.	Thank you very much for accepting our paper
	subject to minor revisions.
	We also thank you for the excellent review process which helped us to improve the paper considerably.
Please limit the title to the paper to:	Thank you for the suggestion. We have amended the title as suggested. It now reads as:
"From subsistence farming to agribusiness and nonfarm entrepreneurship: Does it improve economic conditions and well-being"	From subsistence farming to agribusiness and nonfarm entrepreneurship: Does it improve economic conditions and well-being?
Do not forget to adjust to JBR style guidelines.	The paper has been adjusted to JBR style guidelines.
Highlights (mandatory)	We have included highlights. Thank you.

Highlights (for review)

## Highlights

- Farming as a business and business ownership improve income circumstances.
- Business ownership has a strong effect on economic well-being in rural areas.
- Farming as a business improves economic well-being in rural areas.
- Business and shop ownership contribute to poverty reduction.

# From subsistence farming to agribusiness and nonfarm entrepreneurship: Does it improve economic conditions and well-being?

#### **ABSTRACT**

To eradicate poverty, governments across developing countries have adopted programs to promote business ownership, with varying levels of success. The mixed success of such programs underscores the importance of local business and economic conditions. Yet, empirical evidence on how local context shapes outcomes of entrepreneurship-focused poverty initiatives is sparse. In this paper, we use data from the 2015 Smallholder Survey to examine the impact of farming as a business (agribusiness) and nonfarm entrepreneurship (NFE) on household income and economic well-being in Uganda. We find that, in comparison to subsistence farming, engaging in agribusiness and NFE boosts household income and economic well-being, especially in rural areas with high poverty rates. Our research contributes to the literature by offering new evidence on the efficacy of entrepreneurial initiatives in the specific context of a developing country with a large rural and agricultural economy. In terms of policy, our analysis provides support for the promotion of agribusiness and NFE initiatives to reduce poverty and overcome disparities between urban and rural settings.

**Keywords:** subsistence farming, agribusiness, nonfarm entrepreneurship, well-being, poverty

#### 1. Introduction

Policy makers around the world strive to eradicate extreme poverty, which still affects a large share of the global population, especially those living in sub-Saharan Africa (Bruton, Ketchen & Ireland, 2013; Schoch and Lakner, 2020; Zhou & Liu, 2019). Although the share of the world population living under the extreme poverty line dropped to 9.2% in 2017, from 36.2% in 1990 according to World Bank data, eliminating poverty has proved to be a daunting challenge. For example, a recent study by Lakner, Mahler, Negre & Prydz (2020) suggests that the number of people living on less than \$1.90/day will exceed 600 million in 2030. Despite sustained efforts by governments over the years to introduce initiatives to help national economies escape poverty traps and break the dependency on subsidies or foreign aid, many of the developing countries have been caught in a cycle of seemingly inescapable welfare dependency (Aghion, Caroli, & Garcia-Penalosa, 1999). Such initiatives have been wideranging in their scope and approach. They include financing infrastructure projects (Parker, Kirkpatrick, & Figueira-Theodorakopoulou, 2008), investing in training (Majumder & Biswas, 2017), attracting foreign direct investment (Magombeyi & Odhiambo, 2017), and implementing structural or institutional reforms (Guo, Zhou, & Liu, 2019). Increasingly, policy makers have also shifted their emphasis towards entrepreneurship as an avenue for improving an individual's economic situation (Bruton et al., 2013; Prieger, Bampoky, Blanco, & Liu, 2016).

In implementing entrepreneurship policies, authorities in developing countries have developed programs to support business start-ups and business ownership, with varying levels of success (for a review, see Sutter, Bruton, & Chen, 2019). According to Court and Maxwell (2005), the mixed success of entrepreneurial initiatives to tackle poverty and income inequality underscores the importance of considering local conditions. Kimhi (2010), for example, found that entrepreneurship programs reduce household income inequality in Southern Ethiopia, but they are more successful when directed towards those lower in the income distribution. Although Maksimov, Wang & Luo (2017) confirm a positive influence of entrepreneurial ventures on economic efficiency and wages in seven least developed countries in Africa, Asia, and the Middle East, this effect is stronger for SMEs with a government contract, higher exports, and female ownership. Likewise, entrepreneurship initiatives in urban and rural regions of China have been successful in reducing poverty, but much more so in urban, developed regions with superior financial services (Lin, Winkler, Wang, & Chen,

2020). Dhahri & Omri (2018) show that across 20 developing countries, entrepreneurship contributes to the economic and social dimensions of sustainable development, but often at the expense of local social conditions and environmental objectives. Focusing on six sub-Saharan countries, Nagler & Naudé (2017) explore patterns of nonfarm enterprises using World Bank's Living Standards Measurement Study - Integrated Surveys on Agriculture (LSMS - ISA). Their findings suggest that rural households run enterprises mostly in low-starting cost activities, such as sales and trade, but they are more successful when located closer to urban centers. Nevertheless, a lack of profitability, finance, and idiosyncratic shocks result in high failure rates. Overall, Nagler & Naudé (2017) paint a pessimistic picture on the impact of NFE in Africa, stressing how important it is to consider individual, regional, and national contexts. This is consistent with a consensus in the literature about the significance of local economic and institutional contexts as drivers of entrepreneurial success (Simón-Moya, Revuelto-Taboada, & Guerrero, 2014).

Despite a broad acceptance of local context as a main factor influencing the efficacy of antipoverty measures, many policy initiatives rely on research insights adopting a global or a West-centric perspective. As Mamman, Bawole, Agbebi, & Alhassan (2019) maintain, SME policies in sub-Saharan Africa, based on theoretical assumptions of Western developed economies, fail to account for idiosyncrasies of local business environments. Yet, empirical evidence on how local context shapes outcomes of entrepreneurship-focused poverty initiatives is sparse. As a result, we still know little about what business start-up programs are most effective in reducing poverty in developing countries with large rural economies and agriculture.

In this article, we fill this gap by examining whether agribusiness (farming as a business) and nonfarm entrepreneurship (NFE) can improve economic well-being in Uganda. Uganda is a developing country that has purposely embraced entrepreneurship. Having reduced poverty by half, Uganda is hailed as an African success story (Malberg, 2016). Between 1992 and 2010, it achieved the UN Millennium Development Goal and tripled its GDP per capita (International Monetary Fund, 2017). On average, over the period 2011 to 2018, the Ugandan economy grew at a faster rate (5.2%) than the sub-Saharan region (3.4%), while the growth rate in 2019 was 6.8% (World Development Indicators-WDI). Data from WDI and the Ugandan National Household Survey also shows that between 1992 and 2016, absolute poverty declined from 56.4% to 21.4%. Although this indicates growth overall, there are wide income inequalities, with the Gini Co-efficient increasing from 0.395 in 1999/2000 to 0.47 in 2014/15 (Oxfam,

2016). In the same period, the number of entrepreneurs<sup>1</sup> increased to 28.1% of the labor force, making Uganda the most entrepreneurial country in the world (Global Entrepreneurship Monitor, 2014). A strong positive link between entrepreneurship and the success of Uganda in reducing poverty reaffirms the validity of past theoretical arguments. Prior research has established the pivotal role of entrepreneurship as a driver of economic growth, job creation, poverty reduction, and societal well-being (Adusei, 2016; Ahlstrom, 2010; Alvarez, Barney, & Newman, 2015; Bruton et al., 2013; Clark, 2017; Naudé, 2010).

Of course, entrepreneurship encompasses diverse activities dependent on context. A major structural change in Uganda is the transition from subsistence farming to agribusiness in rural areas accompanied by an increase in NFE in urban areas (Nagler & Naudé, 2017). This development was also spurred by business start-ups related to agriculture, stimulating more interaction between NFE and farming businesses in rural areas. Scholars argue that such start-ups are main emissaries for innovation, technological change, and internationalization (Haggblade, Hazell, & Reardon, 2010; Naudé, 2011; Nagler & Naudé, 2017). In light of such a shift towards agribusiness and nonfarm business ownership, we ask whether agribusiness farmers and nonfarm entrepreneurs enjoy higher household income or economic well-being than subsistence farmers. We also seek to answer whether engaging in agribusiness or NFE is a viable route out of poverty and welfare dependency. Examining these questions empirically is worthwhile because of the contextual nature of the benefits of an economic shift toward NFE for aspiring entrepreneurs.

To provide answers to these questions, our analysis contributes new empirical evidence on how agribusiness and NFE affect household income and economic well-being, using data from the 2015 Small Holder Survey in Uganda. The survey distinguishes between different types of entrepreneurship: a) subsistence farming; b) agribusiness; c) NFE; and d) small-scale ventures or shop ownership. This taxonomy allows us to distinguish subsistence farming entrepreneurs from potential transformational entrepreneurs who strive to achieve more than just meeting basic needs (Schoar, 2010). The Small Holder Survey also identifies individuals in professional occupations, white-collar jobs, and laborers.

Following Schoar (2010), we distinguish between entrepreneurs involved in subsistence farming (i.e., subsistence entrepreneurs) and those involved in agribusiness or NFE such as

\_

<sup>&</sup>lt;sup>1</sup> The GEM Entrepreneurship Monitor Global Report 2014 defines entrepreneurship in chapter one, p.17 as: "Any attempt at new business or new venture creation, such as self-employment, a new business organization, or the expansion of an existing business, by an individual, a team of individuals, or an established business." (Reynolds, Hay, & Camp, 1999, p. 3).

business ownership or shop ownership (i.e., transformational entrepreneurs). Subsistence farming offers an alternative economic activity for those who fail to secure paid employment and have no means for starting their own businesses. However, subsistence farming is often a stepping-stone towards agribusiness or nonfarm business ownership. It is also a potential pathway from 'informal' entrepreneurship into more formal operations through learning, experience, networking, and the possible accumulation of start-up capital associated with subsistence activities (Williams, Martinez- Perez & Kedir, 2017). Our research informs the urgent and timely debate on how entrepreneurship can provide an avenue for developing economies to break through poverty traps (Morris, Santos, & Neumeyer, 2018). Our findings further support calls for policies to aid the transition from subsistence farming to farming as a business, to strengthen innovation and to provide diverse opportunities, such as NFE, that further improve economic well-being.

The paper proceeds as follows. Section 2 reviews prior work and presents the expected utility theory, which forms the main foundation of our hypotheses. Details of data and empirical models, namely ordered logit, generalized ordered logit, and binary probit are presented in section 3. A presentation of the empirical results follows in section 4. Section 5 discusses the findings as well as the policy implications of the findings, and then offers suggestions for future work. Finally, section 6 concludes.

# 2. Background and hypotheses

#### 2.1. Income and economic well-being

According to the expected utility theory of entrepreneurship, individuals decide to become entrepreneurs when expected pecuniary or nonpecuniary rewards from entrepreneurship exceed those from paid employment (Douglas & Shepherd, 2002; Saridakis, Marlow & Storey, 2014). Drawing on the expected utility model of entrepreneurship decisions, previous theoretical explanations have broadly categorized entrepreneurial motivations into push and pull factors (for a review see, Murnieks, Klotz, & Shepherd, 2020). The push motivation suggests that individuals enter entrepreneurship because of negative external forces, such as low-pay jobs or discrimination in the labor market (Saridakis, Mendoza, Muñoz Torres & Glover, 2016). Thus, they engage in self-employment because of 'necessity'. Pull motivations are associated with a wish to make lifestyle changes, achieve more self-autonomy, or gain higher income (Martiarena, 2019). In practice, however, decisions to pursue entrepreneurship

as a career are complex, often driven by both push and pull factors, depending on local context. Using survey data for Uganda, Bewayo (1995) shows that most participants (about 60%) mentioned increasing income as their main motivation to seek entrepreneurship opportunities. Other studies find that a lack of satisfactory paid employment has pushed many individuals in Uganda to seek entrepreneurial ventures in agribusiness, a sector experiencing a rapid growth in technological innovation (Tuheirwe-Mukasa, Haveraaen, Sansa-Otim, Kanagwa, & Rwamahe Mujuni, 2019). This echoes similar empirical findings in other developing countries suggesting that necessity entrepreneurs are more prevalent than opportunity entrepreneurs (Brünjes & Diez, 2013; Eijdenberg & Masurel, 2013).

The prevalence of necessity entrepreneurship in countries at an early stage of their development implies that entrepreneurial ventures are likely to be characterized by low productivity as well as low levels of innovation. Nevertheless, agribusiness offers opportunities to adopt 'hard' technologies, which aim to intensify food production and efficiency. Equally, there is scope to exploit 'soft' technologies, such as information technology (ICT), to increase sales through either digital marketing or through faster communication with customers. However, for entrepreneurial ventures in agribusiness to succeed, good governance and financial stability as well as favorable economic conditions need to be in place (Morris, Henley, & Dowell, 2017; Omri, 2020). These need underpinning with a strong institutional support framework (Adobor, 2020). Effective positioning in commodity markets is equally central for the success of agribusiness ventures (Brenes, Ciravegna, & Acuña, 2020). Unfortunately, in rural regions individuals are often pushed into subsistence farming, producing food for home consumption, with ineffective positioning and limited access to urban or international markets that will allow them to generate extra income. Adopting new technologies and gaining wider market access are further hampered by corruption (Adomako, Amankwah-Amoah, Tarba, & Khan, 2020). Responding to these challenges, government policies to support agribusiness in Uganda are centered around improving market accessibility as well as improving energy, transport, and technology infrastructure (FAO, 2015). The above literature suggests that successful agribusiness farmers or nonfarm business owners can enjoy higher household incomes that will allow them to finance consumption beyond satisfying basic needs and they can experience an improvement in their economic well-being.

H1: Being an agribusiness farmer or a nonfarm business owner improves a household member's income compared to being a subsistence farmer.

**H2:** Being an agribusiness farmer or a nonfarm business owner improves a household member's economic well-being compared to being a subsistence farmer.

#### 2.2. Poverty

As countries progress through their different stages of economic and technological development, they provide added human and financial resources for innovation-driven (nonfarm) business ownership to thrive. Innovative nonfarm businesses fuel economic growth, which in turn reduces poverty levels. Higher household incomes support an increased demand for non-food items related to health or lifestyle, which further stimulates NFE activity, strengthens links between urban and rural regions, and encourages pursuing of international trade opportunities (see Haggblade et al., 2010). Besides, higher household incomes influence NFE directly by easing start-up capital constraints. Nandamuri & Gowthami (2013) find, for example, that high income households in India are more likely to pursue NFE because they are not constrained by lack of financing. Adusei (2016) provides added support for a positive association between entrepreneurial ventures and economic growth using a sample of 12 African countries. In a similar fashion, Si, Yu, Wu, Chen, Chen, & Su (2014) find a positive influence of entrepreneurial ventures improving the economic status of poor households in rural China. They specifically point out that for ventures to succeed entrepreneurs must work closely with residents of the Eastern City of Yiwu who have a good knowledge of local markets. In Africa, rates of nonfarm firm births are about 22 percent. However, how well agriculture as a sector performs affects entrepreneurial business in urban and rural areas (Haggblade et al., 2010).<sup>2</sup> Overall, half of these firms do not survive after three years, with rural nonfarm firms facing lower growth and survival rate prospects compared with their urban counterparts (Haggblade et al., 2010). In analyses of entrepreneurial ventures in Africa, rural nonfarm entrepreneurship has been depicted as a risk diversifying factor, though transitory and subject to country-specific policies (Nagler & Naudé, 2017). Hence, we hypothesize:

*H3:* Being an agribusiness farmer or a nonfarm business owner reduces the likelihood of a household member living below the poverty line (\$2.5/day) compared to being a subsistence farmer.

\_

<sup>&</sup>lt;sup>2</sup> Haggblade et al. (2010) report that in Africa, 39 percent of the total rural NFE workforce comprises women, who significantly contribute to overall household income.

Figure 1 summarizes our conceptual model, which shows the relationship between business activity and outcomes along with the expected signs, as suggested in the discussion above. For simplicity, Figure 1 displays two broad occupational groupings that have emerged from farming and non-farming activities. Farming activity is divided into subsistence and agribusiness activities, whereas the non-farm business is divided into large (business ownership) and small-scale ventures (shop ownership). The latter three categories include the business ownership category. In line with our hypotheses, Figure 1 shows that business ownership positively affects income and economic well-being, and it is negatively associated with poverty.

#### [INSERT FIGURE 1 HERE]

#### 3. Methodology

#### 3.1. Data and sampling

Our analysis is based on data from the 2015 Smallholder Survey (SHS), a nationally representative survey of smallholder households in Uganda. The data from this survey is representative of the population of Uganda, which allows the findings of this paper to be generalized for all smallholder households in Uganda. The entire sample size was firstly allocated to the four regions of Uganda (i.e., Central, Western, Eastern, and Northern), proportional to the number of households in each region. The sample allocated to each region was then distributed between the urban and rural areas. The sampling method used for this survey was stratified multistage sampling. The head of the household or an adult who had knowledge of the household characteristics was given a household questionnaire. The data collection was carried out by 26 interviewing teams, each consisting of one supervisor and five interviewers, during the period August 16th to September 7th, 2015. Each interviewer collected the survey data electronically on mobile phones. To ensure the validity of the survey data, an independent quality control team was hired to observe and oversee the data collection. All household members above the age of 15 engaged in agricultural activities or added to the household income were also administered a multiple respondent questionnaire (for a detailed description of the survey, see Anderson, 2016). For the analysis here, we merged data from the main household survey (n = 2,870; response rate = 92.6%) and the survey of individual household members (n = 5,517; response rate = 93.6%). About 59.56% of respondents were men. The final matched sample used in estimations included 5,055 individuals in 2,859 households.

#### 3.2. Measures

#### 3.2.1. Dependent variables

#### Income

Household members were asked about household average monthly income from all sources and the minimum monthly amount needed to survive (i.e., covering basic needs such as food, transport, cooking fuel, and clothes). Taking the difference between reported incomes and expenses, we built a three-point index ( $S_i$ ) for monthly income circumstances of households.

A test of equality of proportions for index *Si* between urban and rural areas points to statistically insignificant differences for the 2 and 1 categories. For the 0 category, the difference is statistically significant (F-value=5.17 and p-value=0.023; F-value=2.62 and p-value=0.105; F-value=2.6 and p=value= 0.107, respectively).

		All	Urban	Rural
	2 Surplus	14.43%	12.77%	14.79%
$S_i = \left\{\right.$	1 Breaking even	4.43%	3.5%	4.64%
Į.	0 Don't make enough	81.14%	83.73%	80.57%

#### Economic well-being

Further, household members were asked to reflect on financial circumstances of their family, which we used to construct a four-point household well-being index ( $W_i$ ). Unlike household income, we find statistically significant differences in economic well-being between households in rural and urban areas. A test of equality of proportions for index  $W_i$  between urban and rural areas points to significant differences within the 0, 2 and 3 categories (F-value=42.16\*\*\*; F-value=30.78\*\*\*; F-value=15.54\*\*\*, respectively; \*\*\* p<0.01), but an insignificant difference within the 1 category (F-value=0.53 and p-value=0.468).

			All	Urban	Rural
	[3	Afford to buy certain expensive goods	2.35%	4.76%	1.84%
117 —	2	Can also save a bit, but not enough to buy expensive clothes Have enough money for food and clothes only	21.62%	29.14%	19.94%
$vv_i = \langle$	1	Have enough money for food and clothes only	41.11%	40.02%	41.35%
	0	Don't have enough money for food	34.93%	26.408%	36.89%

#### **Poverty**

Finally, a dichotomous variable is used to mark the poverty level of households using the Progress out of Poverty Index (PPI) threshold. Households with PPI scores at or below \$2.5 a day are considered to be poor. This is based on World Bank's Europe and Central Asia threshold. Poverty is found to be strongly concentrated in rural regions (see also Liu, Liu, & Zhou, 2017) with a rate of nearly twice as high compared with that in urban regions.

		All	Urban	Rural
$\mathbf{p} = \int 0$	Above poverty line \$2.5/day	34.12%	61.24%	28.14%
$P_i = \begin{cases} 1 \end{cases}$	Above poverty line \$2.5/day Below poverty line \$2.5/day	65.88%	38.76%	71.86%

The test of equality of proportions, Pi, between urban and rural areas suggests significant differences within the 0 and 1 categories (for both F-value=443.63\*\*\*).

#### 3.2.2. Explanatory variables

#### Occupational status

Respondents provided information about their main occupation, defined as a job in which they spend most of their time. Most respondents were farmers (74.83% of total sample). The remaining were professionals (3.55%), shop owners (1.73%), business owners (5.57%) and laborers (5.37%). Approximately 8.95% held other occupations. Of those who were farmers, 30.56% perceived their activity in agriculture as a subsistence activity while 69.44% perceived it as a business activity. In this study, we are interested in examining whether economic circumstances and well-being of business owners or business farmers are superior to those of subsistence farmers.

#### Other controls

The set of controls includes individuals' age, gender, and educational level. Specifically, average age was 35.69 years old (std. dev. =16.02). Almost a quarter (24.8%) of respondents were single or had never been married. In addition, 73.79% had ever attended school. Farmers and laborers had the lowest educational attainment whereas business owners, shop owners and professionals had the highest qualifications. When separating subsistence farmers from agribusiness farmers, we found the latter group to have a stronger educational background. In our model, we also controlled whether individuals lived in urban or rural areas. About 18.31% of respondents in our sample lived in urban areas. Finally, to control for potential regional differences, we included four administrative dummy variables for Central (22.25%), Eastern (29.01%), Northern (20.38%), and Western (28.36%) regions.<sup>3</sup>

#### 3.3. Empirical models

#### 3.3.1. Income and economic well-being

To examine hypotheses H1 and H2, we first perform an ordered logit analysis. The ordered logit for  $S_i$  and  $W_i$  is written as follows:

$$y_i^* = \alpha + b'X_i + u_i \tag{1}$$

where  $y_i^*$  represents a latent variable (in our case,  $S_i^*$  or  $W_i^*$ ) and  $y_i$  is individuals' household income and economic well-being (i.e.,  $S_i$  and  $W_i$ , respectively).  $X_i$  is a vector of exogenous characteristics influencing  $S_i^*$  or  $W_i^*$ . The coefficient b is a vector of parameters to be estimated along with ordered logit cut-off points.  $u_i$  is the error term.

For completeness, we test a parallel regression (or proportional odds) assumption using both a likelihood ratio test and a Brant test (Brant, 1990). These tests indicate that the parallel regression assumption is violated in the economic well-being model.<sup>5</sup> In this case, a generalized

<sup>&</sup>lt;sup>3</sup> Central excludes Kampala city since it is entirely urban.

<sup>&</sup>lt;sup>4</sup> The intercept ( $\alpha$ ) and cut points cannot be identified simultaneously thus, it can be assumed that  $\alpha = 0$ .  $S_i^*$  and  $W_i^*$  have three and four ordered categories, respectively. Hence, two and three cut points will be estimated by maximum likelihood (ML), respectively.

<sup>&</sup>lt;sup>5</sup> For the income circumstances model, we found the likelihood ratio  $x^2$  value to be 16.77 (*p*-value=0.269), which is similar to that obtained from the Brant test (18.11 with *p*-value=0.202). For the well-being model, the likelihood

ordered logit model is used, which allows the vector of regression coefficients to vary across j.<sup>6</sup> This can be written as:

$$P(y_i > j) = g(X\beta_j) = \frac{\exp(\alpha_j + X_i\beta_j)}{1 + \{\exp(\alpha_j + X_i\beta_j)\}}, \quad j = 1, ..., m - 1$$
 (2)

where m is the number of categories of the ordinal dependent variable. For parsimony, we use a partial proportional odds model, which is a modified version of the above model allowing some of the  $\beta$  coefficients to be the same for all values of j, while others can differ. We therefore present these results along with ones derived from ordered logit estimations to check for robustness of our result.

#### 3.3.2. Poverty

To test H3 we use a probit model. We define a latent variable  $P_i^*$  that represents the propensity of an individual i to be at or below the poverty line (\$2.5/day). We do not observe  $P_i^*$ , but we are able to monitor whether an individual i is below the poverty line through the following equation:

$$P_{i} = \begin{cases} 0 & \text{if} \quad P_{i}^{*} \leq 0\\ 1 & \text{if} \quad P_{i}^{*} > 0 \end{cases}$$
 (3)

$$P_i^* = X_i b_i + \tau_i , \ \tau \sim N(0, \sigma^2)$$
 (4)

where b's are the parameters to be estimated using ML techniques.

### 4. Empirical results

#### 4.1. Income

We investigate the impact of agribusiness and NFE on household incomes. Table 1 displays the regression results. Panel (A) shows the estimated coefficients of ordered logit. Panels (B) and (C) show ordered logit and generalized ordered logit marginal effects respectively. Estimated coefficients in Panel (A) confirm that involvement in farming as a business,

ratio  $x^2$  value was found to be 131.61 (statistically significant at the 1% level), which is comparable to that obtained from the Brant test (128.20, which is statistically significant at the 1% level).

<sup>&</sup>lt;sup>6</sup> A generalized ordered probit model provides similar results (results are available upon request).

professional occupations, and business ownership increase the likelihood of being in a higher income category. A test of whether the four coefficients are equal cannot reject the equality hypothesis ( $x^2(2) = 4.28$ , prob = 0.233). Being single/never married reduces the likelihood of being in the 'surplus' category. There is also some evidence of a regional impact, with individuals living in Central, Northern, and Eastern regions being more likely to be in the higher income category than those living in the Western region. Education and living in an urban area have no statistically significant effects.

#### [INSERT TABLE 1 HERE]

The marginal effects in Panels (B) and (C) imply that engaging in entrepreneurship as a business owner decreases the likelihood of 'Don't make enough' compared with the base category (subsistence farmer) by 6.6 percentage points. Professional occupations, shop owners, and agribusiness farmers decrease the likelihood of 'Don't make enough' by 8.1, 5.5 and 5.8 percentage points respectively. Furthermore, as expected, those in professional occupations (doctor, teacher, nurse) enjoy higher incomes. However, marginal effects also show that those in agribusiness and NFE are more likely to be in a higher income category. In comparison, laborers are not better off when compared with subsistence farmers. These results support Hypothesis 1.

#### 4.2. Economic well-being

Table 2 displays ordered logit results of how occupational status affects economic well-being. The coefficients in column A broadly support hypothesis 2. NFE, including business ownership as well as shop ownership, improves economic well-being in Uganda compared to subsistence farming. However, coefficients are relatively smaller in size than for professionals  $(x^2(2) = 6.43 \text{ prob} < 0.05)$ , but larger than those for farming as a business  $(x^2(2) = 26.97, \text{ prob} < 0.001)$ . Further, there is a strong positive association between education and economic well-being. Men enjoy higher levels of well-being than women. Estimated coefficients also show that well-being declines with age. Individuals living in urban centers are more likely to experience higher economic well-being than those living in rural areas. Strong regional effects are also present, with only those located in the Central region reporting increased economic well-being compared to those in Western region.

#### [INSERT TABLE 2 HERE]

Columns B and C of Table 2 report separate estimates for urban and rural areas. The results are striking. For urban areas, business ownership has a strong effect on economic well-being and almost matches that of being a professional. A test of equality of professionals and business ownership coefficients does not reject the equality hypothesis ( $x^2(1) = 0.01$ , prob = 0.927). In contrast, for rural areas, even a small-scale NFE, such as shop ownership, has a statistically significant effect on economic well-being. Also, in rural areas, farming as a business improves economic well-being compared to subsistence farming.

Table 3 presents marginal effects of different occupational groups on economic well-being. This analysis suggests that when compared to subsistence farmers, business owners are 15.7 percentage points more likely to 'save a bit...'. Moreover, business owners in urban areas are 5.6 percentage points more likely to report that they 'Can afford to buy certain expensive goods' than subsistence farmers. However, this effect size is smaller for business ownership in rural locations (1.6 percentage points). In contrast, in rural areas smaller scale firms, such as agribusiness or shop ownership, substantially improve individuals' economic well-being. The findings suggest that professionals and business owners in urban centers are best placed to create wealth. Yet in rural locations, shop owners, and to a lesser extent, agribusiness farmers, are also wealth creators. Overall, these findings confirm that entrepreneurs enjoy greater returns in economic well-being than laborers in paid employment.

#### [INSERT TABLE 3 HERE]

Table 4 summarizes generalized ordered logit marginal effects. Although our analysis shows that these effects are in line with those in Table 3, they point to a stronger impact of shop ownership and business ownership. This is especially true for higher categories of the well-being indicator. Specifically, for the overall sample, the marginal effect of business ownership in the higher category is twice that based on the ordered logit model. Shop ownership marginal effect for this category is four times bigger compared to that reported in Table 3. Separate estimates by urban or rural areas reveal stark differences. Marginal effects are stronger in rural areas where NFE exerts a strong influence on economic well-being. Overall, these findings support hypothesis 2.

#### [INSERT TABLE 4 HERE]

#### 4.3. Poverty

Turning to hypothesis 3, we examine the impact of entrepreneurship on citizens who live below poverty lines by estimating a probit regression model. Table 5 summarizes the results. Separate estimates by urban vs. rural areas are also presented, pointing to some differences between these urban areas and rural areas. Looking at the marginal effect of being a business owner, we find that it is significantly associated with a lower probability of being below the poverty line, thus providing strong support for hypothesis 3. In particular, business owners are 38.1 percentage points less likely to be below the poverty line than subsistence farmers. In fact, marginal effects of the six occupational choices are all statistically significant, although their strength varies. For instance, there are two distinct occupational groups. A first group comprises professionals, shop owners and business owners, with marginal effects of 37.6, 38.3, and 38.1 percentage points respectively. These effects are nearly equal in size  $(x^2(2) = 0.01,$ prob = 0.993). Among these occupations, however, shop ownership contributes most to poverty reduction in rural areas. A second group comprises agribusiness farmers, laborers, and 'others' with marginal effects of 5, 9.2, and 10 percentage points respectively. However, laborers in urban centers have a 22% lower chance of being below the poverty line. Perhaps this is not surprising as workers in urban areas earn higher wages than workers in rural areas (Gould, 2007). Farming as a business in urban areas also contributes to a poverty rate drop by 14 percentage points. This finding could be partially attributed to higher productivity associated with capital investment in urban centers.

#### [INSERT TABLE 5 HERE]

Unsurprisingly, education exerts a strong, statistically significant influence on poverty reduction. More educated individuals are 16.8% less likely to be in poverty compared to those with less education. However, education effects are larger in magnitude for those living in urban areas than those living in rural areas. This suggests that individuals with higher educational qualifications are more likely to thrive where innovative enterprises operate. Additionally, living in urban centers allows individuals to reap higher incomes associated with

\_

<sup>&</sup>lt;sup>7</sup> A model where all variables were interacted with the area dummy was estimated suggesting statistical differences in the estimates of all occupation variables between urban and rural areas, apart from business ownership and shop ownership.

educational investments compared with those living in rural locations with limited opportunities. Together, these results offer strong support for Hypothesis 3.

#### 4.4 Robustness check using propensity score matching

Individuals have inherently different characteristics that affect their economic conditions and well-being as well as their choice in embarking in agribusiness or NFE. To overcome potential endogeneity problems arising from such heterogeneity, we estimate the model using propensity score matching techniques allowing for multiple nominal treatments. In particular, we use the marginal mean weighting through stratification (MMWS) approach (Hong, 2012). We estimate the propensity score using a multinomial logistic regression, which includes covariates (e.g., age, gender, marital status, education) that are potentially associated with entrepreneurial decisions and economic well-being. Table 6 summarizes the MMWS results. The findings confirm that agribusiness, shop ownership, and business ownership improve economic well-being and reduce poverty. Figure 2 depicts predictive margins for each occupational status based on the overall sample and subsamples by urban or rural areas. Figure 2 suggests that individuals involved in NFE are less likely to be in poverty compared to laborers, subsistence farmers, and those in agribusiness.

[INSERT TABLE 6 HERE]

[INSERT FIGURE 2 HERE]

#### 5. Discussion

Past research examining whether entrepreneurship offers a route out of poverty in developing countries has tended to point to a positive impact of entrepreneurial ventures in raising the incomes of those less well-off. However, evidence on the importance of such an effect has been mixed, which has led many to question the efficacy of broad-based, one-size-fits-all entrepreneurial policy initiatives (Nagler & Naudé, 2017). There are two main lacunae in the extant literature that justify such scepticism. First, most of the existing research is based on theoretical assumptions derived from studies in Western economies, such as the presence of a well-established financial system to support business, which do not necessarily exist in less developed countries. Second, previous studies do not always account for local economic

conditions that impede business start-ups and growth. These gaps have strengthened calls for considering local context more explicitly when assessing entrepreneurial initiatives to tackle poverty and income inequality (Court & Maxwell, 2005; Simón-Moya et al., 2014). Responding to these calls, we examined whether agribusiness and nonfarm entrepreneurship improved incomes and economic well-being in Uganda; a country with a large rural sector in transition from subsistence farming to agribusiness and NFE (Nagler & Naudé, 2017).

After controlling for demographic characteristics and variation in incomes between the Western region and the rest of the country, it emerges that individuals who engage in agribusiness enjoy higher incomes than laborers or subsistence farmers. This echoes previous findings for other African countries that confirm agribusiness as a route out of poverty (Adusei, 2016; Munonye & Esiobu, 2017). The findings are also in line with those for other developing or emerging countries. For example, our findings support the study by Naminse, Zhuang & Zhu (2019) documenting a positive association between entrepreneurship and rural poverty reduction in China, thus calling for policies to promote farmer entrepreneurship in rural areas. However, NFE seems to have a wider and stronger impact on individuals' incomes and economic well-being than agribusiness does. Nonfarm entrepreneurs are also much less likely to be living under the poverty line than agribusiness entrepreneurs or subsistence farmers. Notably, the incomes, economic well-being, and poverty rates among nonfarm entrepreneurs are comparable to those in professional occupations. Our analysis further underscores the stronger impact of agribusiness and NFE on poverty reduction in urban areas, in comparison with rural areas.

Engagement in agribusiness and NFE can support long-term poverty alleviation strategies aiming to improve household income and boost economic well-being, through entrepreneurial training, support, finance and technology (see for example, Mensah & Benedict, 2010; Merotto, 2019). Policies that encourage regional trade foster market integration between rural and urban regions, encourage the development of new products and production methods, and improve supply channels. As such, they facilitate entrepreneurial activity and growth in other, high value-added sectors (Merotto, 2019). Given the significant fraction of Uganda's population in subsistence farming or entrepreneurship due to lack of alternative opportunities, our research can be used alongside others (Merotto, 2019; Naminse et al., 2019; Mensah & Benedict, 2010) to develop better-calculated policies and opportunity-based choices to reap the full economic potential of Uganda's young and fat-growing labor force (see also Byamugisha, Shamchiyeva & Kizu, 2014). Although more entrepreneurial opportunities are likely to emerge in urban cities, policies should also consider age and gender differences as recent research shows that

urban migration may affect the allocation of time to entrepreneurial activities differently for these groups (see Litsardopoulos, Saridakis & Hand, 2020).

This article contributes to the entrepreneurship and small business literature in several distinct ways. From a theoretical standpoint, the findings add weight to previous theoretical arguments that entrepreneurs experience improved economic conditions and well-being, depending on regional context and type of entrepreneurial venture (Fritsch & Storey, 2014). Specifically, it confirms the differential impact of subsistence farming, agribusiness, and NFE on incomes and economic well-being in the context of a developing economy with a large rural sector. Therefore, it highlights the role of subsistence farming as a stepping-stone towards agribusiness and nonfarm business ownership. In this sense, subsistence farming can be a starting point of a potentially viable pathway from 'informal' entrepreneurship towards more formal business operations through the accumulation of start-up capital, knowledge, experience, and networking activities. This adds to the argument that unregistered, informal entrepreneurship can lead to successful formal enterprises in Africa. Informal enterprises are not necessarily confined to being a sub-contractor or subservient to formal enterprises, if they are able to benefit from supportive local contexts (Williams & Kedir, 2017). To the best of our knowledge, this is one of the first studies to compare the differential economic well-being impacts of various types of entrepreneurial ventures, vis-à-vis alternative wage-employment occupations, in a rural and an urban setting.

From a methodological standpoint, the more granular analysis in this article was facilitated by using the Small Holder Survey, which allowed us to consider entrepreneurship benefits in perspective. The survey identifies subsistence farming, agribusiness, and NFE as distinct types of entrepreneurial ventures and provides information on three wage employment occupations: professional, white-collar jobs, and laborers. Previous studies have mostly relied on smaller, more specialized data sets, exploring the social and economic impact of entrepreneurship in developing countries in isolation (Sutter et al., 2019). Another methodological contribution of our study is the use of propensity score matching methods to control for potential endogeneity. Unobserved heterogeneity is often correlated to individuals' entrepreneurship decisions and their economic circumstances, which cast doubt on whether agribusiness and NFE causally improve economic well-being and reduce poverty. In our case, propensity score matching results do not provide any evidence of endogeneity, thus providing further credence to the causal, positive influence of entrepreneurship.

The article also contributes to policy and practice by informing our understanding of which entrepreneurial ventures are most effective in improving economic well-being and reducing poverty in rural economies. As the results imply, the efficacy of entrepreneurial ventures to improve economic well-being is higher for NFE and agribusiness than it is for subsistence farming. This suggests that measures to ease the transition from subsistence farming to agribusiness and NFE have a poverty reduction potential. As such, the results enhance the significance of these transition policies. However, as previous findings in the literature suggest, poor infrastructure and weak institutions are main reasons for the prevalence of necessity or survivalist entrepreneurs (i.e., subsistence farmers) in African countries (Adobor, 2020; Bewayo, 1995; Naudé & Havenga, 2005). Consequently, interventions to support infrastructure projects and to strengthen institutions can create a business-friendly environment, which is likely to speed up the transition away from subsistence farming. Although Uganda is ranked as one of the most entrepreneurial nations worldwide, it does not score well in 'ease-of-doingbusiness' (ranked 116 out of 190), which hinders innovation. An improved 'ease-of-doingbusiness' environment would provide the necessary conditions for innovative ideas to be transformed into value-creating activities by enterprises further promoting innovation and sustainable growth (Kauffman, 2007). Therefore, our analysis supports Sander (2003) in advocating a streamlining of business regulations in Uganda to encourage more start-ups. Promoting opportunity-based entrepreneurship requires a more business-friendly institutional environment. As Gatewood & Boko (2009) state, in "...many developing countries, budding entrepreneurs are discouraged by the mound of regulations and the costs in time and money necessary to start and register a business (p. 127).". Umoren, Akpanuko, & Anietie (2015) present a similar argument. Transforming necessity into opportunity entrepreneurship calls for suitable public policy interventions to bring about an enabling business environment (Fal, 2013). Equally, policy interventions can help transition from 'informal' entrepreneurship into more formal operations, which have a greater potential to promote sustainable growth rates (Williams et al., 2017).

Although this article makes some headway in providing new evidence on the impact of agribusiness and NFE on income, well-being, and poverty in Uganda, there is scope for future research. We would encourage studies that examine potential gender differences in business ownership creation and how this relates to economic well-being (Rijkers & Costa, 2012; Nagler & Naudé, 2017). Prior evidence on gender norms discouraging females' autonomous life-styles (Rietveld, van der Burg, & Groot 2020) warrants future explorations into the role of gender in agribusiness. Although Uganda's constitution provides equal rights to both genders, it is customary that laws favour property rights for land to be inherited by or given to men. This creates a barrier for females to escape poverty through agribusiness and a push for females to

engage in NFE (Doss, Meinzen-Dick & Bomuhangi, 2014; Rietveld, Ajambo & Kikulwe, 2016; Rietveld et al., 2020). However, a study by Naminse et al., (2019) provides evidence that the feminization of the agribusiness sector in China is improving in helping to tackle youth unemployment. There is also scope for more research focused on the divergent effects of entrepreneurship between urban and rural locations. Another avenue of future research deserving further investigation is the role of age, education, farming experience, family farming history and wealth in influencing how agribusiness or NFE affects household income and economic well-being. Balancing government support and regulations is also worth researching, as it stands to contribute to our understanding of the tensions between streamlining administrative burdens and strengthening laws against bribery (Mawejje & Sebudde, 2019). Finally, beyond examining macro-statistical relationships, there is a need to develop a deeper understanding of how entrepreneurs in developing economies survive and grow their enterprises within their specific socio-economic contexts. Such an investigation gains a greater urgency in light of exogenous shocks to supply chains and food systems that have emerged from the COVID-19 pandemic.

#### 6. Conclusion

This article extends our knowledge of how agribusiness and NFE improve incomes and economic well-being in a developing country with a large rural and agricultural sector. It draws on data from the Small Holder Survey to investigate the impact of agribusiness and NFE as drivers of poverty reduction jointly rather than in isolation, as has been the case in previous studies. In particular, it compares the impact of each type of entrepreneurial venture in relation to subsistence farming and different types of wage employment occupations. The article also uses propensity score matching methods to ascertain the causal influence of entrepreneurship as a pathway to poverty alleviation. Hence, this presents a methodological approach that future studies in the field can use more widely to control for possible endogeneity in the relationship between entrepreneurship and local economic conditions. This article has sought to inform the current debate on the role of business ownership on poverty reduction in developing economies (Morris et al., 2018). Overall, our analysis demonstrates that within a specific context, entrepreneurship can make an impact on poverty through increases in income and economic well-being.

#### References

- Adobor, H. (2020). Entrepreneurial failure in agribusiness: evidence from an emerging economy. *Journal of Small Business and Enterprise Development*, 27, 2, 237-258.
- Adomako, S., Amankwah-Amoah, J., Tarba, S. Y., & Khan, Z. (2020). Perceived corruption, business process digitization, and SMEs' degree of internationalization in sub-Saharan Africa. *Journal of Business Research*, 123, 196-207.
- Adusei, M. (2016). Does entrepreneurship promote economic growth in Africa? *African Development Review*, 28(2), 201-214.
- Aghion, P., Caroli, E., & Garcia-Penalosa, C. (1999). Inequality and economic growth: The perspective of the new growth theories. *Journal of Economic Literature*, 37(4), 1615–1660.
- Ahlstrom, D. (2010). Innovation and growth: How business contributes to society. *Academy of Management Perspectives*, 24(3), 11–24.
- Alvarez, S. A., Barney, J. B., & Newman, A. M. B. (2015). The poverty problem and the industrialization solution. *Asia Pacific Journal of Management*, 32(1), 23-37.
- Anderson, J. (2016). Survey of Smallholder Households in Uganda: Household Level Data. The World Bank. Washington, D.C.: CGAP, 2015. Ref: UGA\_2015\_SHS\_v01\_M. https://microdata.worldbank.org/index.php/catalog/2574/related-materialsindex.php/catalog/2574/study-description
- Bewayo, E. (1995). Uganda entrepreneurs: why are they in business? *Journal of Small Business Strategy*, 6, 67-78.
- Brant, R. (1990). Assessing proportionality in the proportional odds model for ordinal logistic regression. *Biometrics*, 46, 1171–1178.
- Brenes, E. R., Ciravegna, L., & Acuña, J. (2020). Differentiation strategies in agribusiness—A configurational approach. *Journal of Business Research*, 119, 522-539.
- Brünjes, J., & Diez, J. R. (2013). 'Recession push' and 'prosperity pull' entrepreneurship in a rural developing context. *Entrepreneurship & Regional Development*, 25(3-4), 251-271.
- Bruton, G. D., Ketchen, J. D., & Ireland, R. D. (2013). Entrepreneurship as a solution to poverty, *Journal of Business Venturing*, 28, 683-689.
- Byamugisha, J., Shamchiyeva, L., & Kizu, T. (2014). Labour market transitions of young women and men in Uganda, International Labour Office, Geneva.

- Doss, C. R., Meinzen-Dick, R., & Bomuhangi, A. (2014). Who Owns the Land? Perspectives from Rural Ugandans and Implications for Land Acquisitions. *Feminist Economics*, 20(1), 76-100.
- Clark, A. E. (2017). Happiness, Income and Poverty. *International Review of Economics*, 64,145-158.
- Court, S., & Maxwell, S. (2005). Policy entrepreneurship for poverty reduction: bridging research and policy in international development. *Journal of International Development*, 17(6), 713-725.
- Dhahri, S., & Omri, A. (2018). Entrepreneurship contribution to the three pillars of sustainable development: What does the evidence really say? *World Development*, 106,64-77.
- Douglas, E. J., & Shepherd, D. A. (2002). Self-employment as a career choice: Attitudes, entrepreneurial intentions, and utility maximization. *Entrepreneurial Theory and Practice*, 26(3), 81-90.
- Eijdenberg, E. L., & Masurel, E. (2013). Entrepreneurial motivation in a least developed country: Push factors and pull factors among MSEs in Uganda. *Journal of Enterprising Culture*, 21(1), 19-43.
- Fal, M. (2013). Understanding Africa's challenges to creating opportunity-driven entrepreneurship. Omidyar Network Report on Africa.
- FAO. (2015). Country fact sheet on food and agriculture policy trends: Country situation and role of agriculture.
- Fritsch, M., & Storey, D. J. (2014). Entrepreneurship in a regional context: Historical roots, recent developments and future challenges. *Regional Studies*, 48(6), 939-954.
- Gatewood, E. J., & Boko, S. (2009). Globalization: entrepreneurial challenges and opportunities in the developing world. In Acs, Z. J. et al. (Eds), The role of SMEs and entrepreneurship in a globalized economy, Ministry of Education and Research Globalization Council, Stockholm.
- Global Entrepreneurship Monitor 2014 Global Report

  http://www.spiritslovenia.si/resources/files/doc/publikacije/GEM\_Global\_Report\_201

  4.pdf
- Guo, Y., Zhou, Y., & Liu, Y. (2019). Targeted poverty alleviation and its practices in rural China: A case study of Fuping county, Hebei Province. *Journal of Rural Studies*, doi.org/10.1016/j.jrurstud.2019.01.007
- Haggblade, S., Hazell, P., & Reardon, T. (2010). The rural non-farm economy: Prospects for growth and poverty reduction. *World development*, 38(10), 1429-1441.

- Hong, G. (2012). Marginal mean weighting through stratification: A generalized method for evaluating multivalued and multiple treatments with nonexperimental data. *Psychological Methods*, 17(1), 44-60.
- International Monetary Fund (2017) Press Release No. /273 http://www.imf.org/en/News/Articles/2017/07/11/pr17273-imf-executive-board-completes-eighth-psi-review-for-uganda-and-concludes-2017-article-iv
- Kimhi, A. (2010). Entrepreneurship and income inequality in Southern Ethiopia. *Small Business Economics*, 34 (1), 81-91.
- Kauffman, S. (2007). Reinventing the sacred, Perseus Publishing, New York.
- Lakner, C., Mahler, D. G., Negre, M., & Prydz, E. B. (2020). How Much Does Reducing Inequality Matter for Global Poverty? World Bank Group.
- Lin, S., Winkler, C., Wang, S., & Chen, H. (2020). Regional determinants of poverty alleviation through entrepreneurship in China. *Entrepreneurship & Regional Development*, 32(1-2), 41-62.
- Litsardopoulos, N, Saridakis G, & Hand C. (2020). The Effects of Rural and Urban Areas on Time Allocated to Self-Employment: Differences between Men and Women. *Sustainability*, 12(17), 7049.
- Liu, Y., Liu, J., & Zhou, Y. (2017). Spatio-temporal patterns of rural poverty in China and targeted poverty alleviation strategies. *Journal of Rural Studies*, 52, 66-75.
- Magombeyi, M. T., & Odhiambo, N. M. (2017). Foreign direct investment and poverty reduction. *Comparative Economic Research*, 20(2), 73-89.
- Majumder, S., & Biswas, S. C. (2017). The role of education in poverty alleviation: Evidence from Bangladesh. *Journal of Economics and Sustainable Development*, 8(20), 151-160.
- Mawejje, J., & Sebudde, R. K. (2019). Constraints or complaints? Business climate and firm performance perceptions in Uganda. *The Journal of Development Studies*, 55(12), 2513-2525.
- Maksimov, V., Wang, S., & Luo, Y. (2017). Reducing poverty in the least developed countries: The role of small and medium enterprises. *Journal of World Business*, 52(2), 244-257.
- Malberg, C. (2016). *Uganda: Another success story 10 years from now?* World Bank, US Fed News Service.
- Mamman, A., Bawole, J., Agbebi, M., & Alhassan, A. R. (2019). SME policy formulation and implementation in Africa: Unpacking assumptions as opportunity for research direction. *Journal of Business Research*, *97*, 304-315.

- Martiarena, A. (2019). Re-examining the opportunity pull and necessity push debate: contexts and abilities. *Entrepreneurship & Regional Development*, 1-24.
- Mensah, S., & Benedict, E. (2010). Entrepreneurship training and poverty alleviation: Empowering the poor in the Eastern Free State of South Africa. *African Journal of Economic and Management Studies*, 1(2), 138-163.
- Merotto, D. (2019) Uganda: Jobs Strategy for Inclusive Growth. World Bank, Washington, DC.
- Morris, W., Henley, A., & Dowell, D. (2017). Farm diversification, entrepreneurship and technology adoption: Analysis of upland farmers in Wales. *Journal of Rural Studies*, 53, 132-143.
- Morris, M.H., Santos, S.C., & Neumeyer, X. (Eds) (2018). *Poverty and entrepreneurship in developed economies*. Edward Elgar Publishing.
- Munonye, J. O., & Esiobu, N. S. (2017). Sustainability and agribusiness development in Nigeria. *Journal of Sustainable Development*, 40-44.
- Murnieks, C. Y., Klotz, A. C., & Shepherd, D. A. (2020). Entrepreneurial motivation: A review of the literature and an agenda for future research. *Journal of Organizational Behavior*, 41(2), 115-143.
- Naminse, E.Y., Zhuang, J., & Zhu, F. (2019). The relation between entrepreneurship and rural poverty alleviation in China. *Management Decision*, 57(9), 2593-2611.
- Nandamuri, P., & Gowthami, C. (2013). Entrepreneurial orientation and household income: A correlation analysis. *Asia Pacific Journal of Management and Entrepreneurship*, 2(1), 105 122.
- Nagler, P., & Naudé, W. (2017). Non-farm entrepreneurship in rural sub-Saharan Africa: New empirical evidence. *Food Policy*, 67, 175-191.
- Naudé, W. A. (2010). Entrepreneurship, developing countries and development economics: new approaches and insights. *Small Business Economics Journal*, 34 (1), 1–12.
- Naudé, W. A. (2011). Entrepreneurship is not a binding constraint on growth and development in the poorest countries. *World Development*, 39, 33-34.
- Naudé, W. A., & Havenga, J. J. D. (2005). An overview of African entrepreneurship and small business research. *Journal of Small Business Entrepreneurship*, 18(1), 101-119.
- Omri, A. (2020). Formal versus informal entrepreneurship in emerging economies: The roles of governance and the financial sector. *Journal of Business Research*, *108*, 277-290.
- Oxfam. (2016). Who is Growing? Ending Inequality in Uganda. Oxfam Uganda, Kampala.

- Parker, D., Kirkpatrick, C., & Figueira-Theodorakopoulou, C. (2008). Infrastructure regulation and poverty reduction in developing countries: A review of the evidence and a research agenda. *The Quarterly Review of Economics and Finance*, 48(2), 177-188.
- Prieger, J., Bampoky, C., Blanco, L. R., & Liu, A. (2016). Economic growth and the optimal level of entrepreneurship. *World Development*, 82, 95-109.
- Rietveld, A.M., Ajambo, S., & Kikulwe, E. (2016). *Economic gain and other losses? Gender relations and Matooke production in Western Uganda*. Tropentag: Vienna, Austria.
- Rietveld, A.M., van der Burg, M., & Groot, J. (2020). Bridging youth and gender studies to analyse rural young women and men's livelihood pathways in Central Uganda. *Journal of Rural Studies*, 75, 152-163.
- Reynolds, P. D., Hay, M., & Camp, S. M. (1999) Global Entrepreneurship Monitor 1999, Executive Report, Kauffman Center for Entrepreneurial Leadership at Kansas City, MO, USA.
- Rijkers, B., & Costa, R. (2012). Gender and rural non-farm entrepreneurship. *World Development*, 40(12), 2411-2426.
- Sander, C. (2003). Less is more: Better compliance and increased revenues by streamlining business registration in Uganda: A contribution to WDR 2005 on investment climate, growth and poverty. London: Department for International Development.
- Saridakis, G., Marlow, S., & Storey, D. J. (2014). Do different factors explain male and female self-employment rates? Journal of Business Venturing, 29 (3), 345-362.
- Saridakis, G., Mendoza, M.A., Muñoz Torres, R.I., & Glover, J. (2016). The relationship between self-employment and unemployment in the long-run: A panel cointegration approach allowing for breaks. Journal of Economic Studies, 43 (3), 358-379.
- Schoar, A. (2010). The divide between subsistence and transformational entrepreneurship. *Innovation Policy and the Economy*, 10, 57-81.
- Schoch, M., & Lakner, C. (2020). The number of poor people continues to rise in Sub-Saharan Africa, despite a slow decline in the poverty rate, World Bank Blogs. https://blogs.worldbank.org/opendata/number-poor-people-continues-rise-sub-saharan-africa-despite-slow-decline-poverty-rate
- Si, S., Yu, X., Wu, A., Chen, A., Chen, S., & Su, Y. (2014). Entrepreneurship and poverty reduction: A case study of Yiwu, China. *Asia Pacific Journal of Management*, 32(1), 119–143.

- Simón-Moya, V., Revuelto-Taboada, L., & Guerrero, R. F. (2014). Institutional and economic drivers of entrepreneurship: An international perspective. *Journal of Business Research*, 67(5), 715-721.
- Sutter, C., Bruton, G. D., & Chen, J. (2019). Entrepreneurship as a solution to extreme poverty: A review and future research directions. *Journal of Business Venturing*, 34(1), 197-214.
- Tuheirwe-Mukasa, D., Haveraaen, M., Sansa-Otim, J., Kanagwa, B., & Rwamahe Mujuni, G. (2019). The Efficacy of ICT in weather forecast information dissemination: Evidence from farming communities in Mbale and Rakai districts, Uganda. Agriculture and Ecosystem Resilience in Sub Saharan Africa, Springer, 571-593.
- Umoren, N. J., Akpanuko, E., & Anietie, E. (2015). Echoes and reverberations of entrepreneurship in West Africa: Any missing links? *Advances in Management and Applied Economics*, 5(6), 111-124.
- Williams, C. C., & Kedir, A. M. (2017). Evaluating the impacts of starting up unregistered on firm performance in Africa. *Journal of Developmental Entrepreneurship*, 22(03), 1750017.
- Williams, C.C., Martinez-Perez, A., & Kedir, A.M. (2017). Informal entrepreneurship in developing economies: The impacts of starting up unregistered on firm performance. *Entrepreneurship Theory and Practice*, 41(5), 773-799.
- Zhou, Y., & Liu, Y. (2019). The geography of poverty: Review and research prospects. *Journal of Rural Studies*, doi.org/10.1016/j.jrurstud.2019.01.008

Figure 1. Conceptual framework.

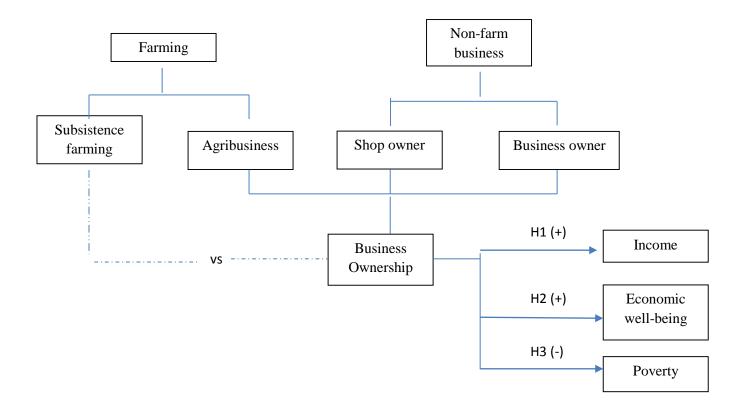
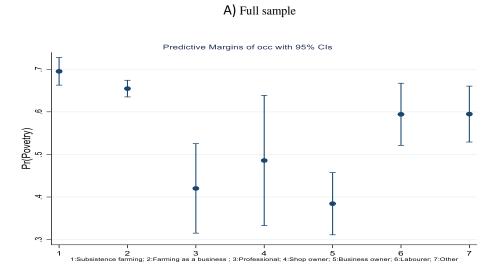
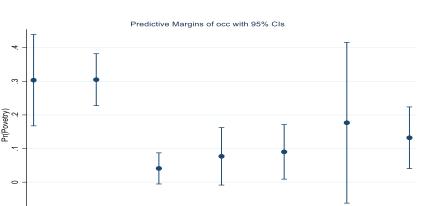


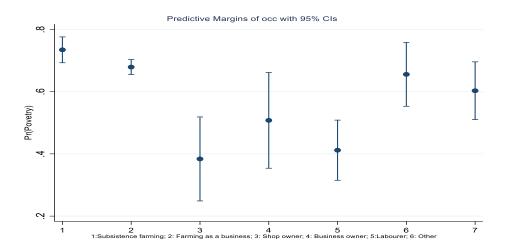
Figure 2. Predictive margins.





B) Urban areas

#### C) Rural areas



**Table 1.** Household members' income circumstances.

A) Ordered B) M.E. (Ordered logit) C) M.E. (Generalised ordered logit)								
	A) Ordered logit	B) N	1.E. (Ordered l	ogit)	C) M.E. (C	eneransea ora	ereu rogit)	
Vorichlo	Coef.	Don't make	Breaking even	Surplus	Don't make	Breaking even	Surplus	
Variable	• `	enough			enough			
Base occupational category (Subsistence farm	•							
Farming as a business	0.484***	-0.058***	-0.014***	0.073***	-0.058***	-0.014***	0.073***	
	(0.089)	(0.011)	(0.003)	(0.013)	(0.011)	(0.003)	(0.013)	
Professional, i.e., doctor, teacher, nurse	0.942***	-0.081***	-0.023***	0.105***	-0.082***	-0.023***	0.105***	
	(0.258)	(0.015)	(0.005)	(0.020)	(0.015)	(0.005)	(0.020)	
Shop owner	0.562*	-0.055**	-0.015**	0.070**	-0.038	-0.035***	0.073**	
	(0.326)	(0.025)	(0.008)	(0.033)	(0.031)	(0.010)	(0.032)	
Business owner	0.702***	-0.066***	-0.018***	0.085***	-0.067***	-0.018***	0.085***	
	(0.201)	(0.015)	(0.005)	(0.019)	(0.015)	(0.005)	(0.019)	
Laborer	0.065	-0.008	-0.002	0.010	-0.008	-0.002	0.010	
	(0.169)	(0.019)	(0.005)	(0.024)	(0.019)	(0.005)	(0.024)	
Other	0.202	-0.023	-0.006	0.028	-0.023	-0.006	0.028	
	(0.144)	(0.015)	(0.004)	(0.019)	(0.015)	(0.004)	(0.019)	
Male	-0.134	0.016	0.004	-0.020	0.016	0.004	-0.020	
	(0.084)	(0.010)	(0.002)	(0.012)	(0.010)	(0.002)	(0.012)	
Age	-0.005	0.001	0.000	-0.001	0.001	0.000	-0.001	
Ç	(0.003)	(0.000)	(0.000)	(0.000)	(0.000)	(0.000)	(0.000)	
Single/Never married	-0.487***	0.063***	0.015***	0.078***	0.064***	0.015***	0.078***	
	(0.100)	(0.014)	(0.003)	(0.017)	(0.014)	(0.003)	(0.017)	
Attended school	-0.070	0.008	0.002	-0.010	0.008	0.002	-0.010	
	(0.106)	(0.012)	(0.003)	(0.015)	(0.012)	(0.003)	(0.015)	
Urban area	0.119	-0.014	-0.004	0.017	-0.014	-0.004	0.017	

	(0.104)	(0.012)	(0.003)	(0.015)	(0.012)	(0.003)	(0.015)
Region (Western)							
Central	0.660***	-0.068***	-0.018***	0.087***	-0.068***	-0.018***	0.087***
	(0.116)	(0.010)	(0.003)	(0.013)	(0.010)	(0.003)	(0.013)
Eastern	0.301***	-0.034***	-0.009***	0.043***	-0.034***	-0.009***	0.043***
	(0.093)	(0.010)	(0.003)	(0.013)	(0.010)	(0.003)	(0.013)
Northern	0.432***	-0.047***	-0.012***	0.059***	-0.047***	-0.012***	0.059***
	(0.106)	(0.010)	(0.003)	(0.013)	(0.010)	(0.003)	(0.013)
Log likelihood	-2801.180						
Probability		0.138	0.044	0.818	0.138	0.044	0.818
Observations	4,869						

<sup>\*</sup> p<0.10, \*\* p<0.05, \*\*\* p<0.01When  $Age^2$  was included in the model, the coefficient of Age was not anymore statistically significant. Standard errors are in parentheses.

Table 2. Household member's economic well-being.

<b>Table 2.</b> Household memb	A) Ordered logit - Full	B) Ordered logit - Urban	C) Ordered logit - Rural
	sample	area	area
Variable	Coef.	Coef.	Coef.
Base occupational category (Subsistence farming)			
Farming as a business	0.273***	0.161	0.290***
	(0.070)	(0.196)	(0.075)
Professional, i.e., doctor, teacher, nurse	1.278***	1.080***	1.359***
	(0.160)	(0.273)	(0.211)
Shop owner	0.712***	0.207	1.041***
	(0.224)	(0.379)	(0.287)
Business owner	0.882***	1.053***	0.784***
	(0.133)	(0.263)	(0.159)
Laborer	-0.108	0.043	-0.188
	(0.138)	(0.279)	(0.164)
Other	0.488***	0.556**	0.442***
	(0.112)	(0.239)	(0.130)
Male	0.296***	0.258*	0.289***
	(0.063)	(0.144)	(0.070)
Age	-0.006***	0.011*	-0.010***
	(0.002)	(0.006)	(0.002)
Single/Never married	-0.080	0.366**	-0.172**
	(0.077)	(0.182)	(0.085)
Attended school	0.445***	1.041***	0.373***
	(0.079)	(0.225)	(0.085)
Urban area	0.305***		
	(0.073)		
Region (Western)			
Central	0.725***	0.549***	0.774***
	(0.081)	(0.174)	(0.092)
Eastern	-0.245***	-0.247	-0.230***
	(0.072)	(0.179)	(0.080)
Northern	-0.553***	-0.479**	-0.549***
	(0.081)	(0.221)	(0.087)
Log likelihood	-5,230.16	-995.88	-4,219.62
Observations	4,829	880	3,949

<sup>\*</sup> p<0.10, \*\* p<0.05, \*\*\* p<0.01 When Age2 was included in the model, the coefficient of Age was not anymore statistically significant. Standard errors are in parentheses.

**Table 3.** Marginal effects of the household member's economic well-being ordered logit model.

	We don't have	We have enough	We can also	We can afford
	enough	money for food	save a bit but	to buy certain
Category:	money for	and clothes only	not enough to	expensive
	food		buy expensive	goods
			goods	
Variable		Fi	ıll	
Base occupational category (Subsistence farming)				
Farming as a business	-0.061***	0.015***	0.041***	0.005***
	(0.016)	(0.004)	(0.010)	(0.001)
Professional, i.e., doctor, teacher, nurse	-0.216***	-0.061***	0.235***	0.043***
	(0.019)	(0.022)	(0.031)	(0.009)
Shop owner	-0.137***	-0.006	0.125***	0.018**
	(0.036)	(0.016)	(0.043)	(0.008)
Business owner	-0.166***	-0.014	0.157***	0.024***
	(0.020)	(0.012)	(0.026)	(0.005)
Laborer	0.024	-0.007	-0.016	-0.002
	(0.032)	(0.010)	(0.020)	(0.002)
Other	-0.100***	0.008**	0.081***	0.011***
	(0.021)	(0.003)	(0.020)	(0.003)
		Url	ban	
Base occupational category (Subsistence farming)				
Farming as a business	-0.029	-0.006	0.029	0.006
	(0.035)	(0.008)	(0.035)	(0.007)
Professional, i.e., doctor, teacher, nurse	-0.152***	-0.104***	0.197***	0.058***
	(0.029)	(0.040)	(0.046)	(0.022)
Shop owner	-0.036	-0.010	0.038	0.008
	(0.062)	(0.024)	(0.071)	(0.016)
Business owner	-0.150***	-0.099***	0.193***	0.056***

	(0.029)	(0.038)	(0.045)	(0.021)
Laborer	-0.008	-0.001	0.008	0.002
	(0.050)	(0.010)	(0.050)	(0.010)
Other	-0.091***	-0.036	0.103**	0.024*
	(0.035)	(0.023)	(0.045)	(0.013)
		Rı	ıral	
Base occupational category (Subsistence farming)				
Farming as a business	-0.067***	0.021***	0.041***	0.004***
	(0.017)	(0.006)	(0.011)	(0.001)
Professional, i.e., doctor, teacher, nurse	-0.236***	-0.053*	0.250***	0.039***
	(0.024)	(0.029)	(0.042)	(0.011)
Shop owner	-0.194***	-0.018	0.187***	0.025**
	(0.040)	(0.029)	(0.058)	(0.011)
Business owner	-0.157***	0.007	0.134***	0.016***
	(0.027)	(0.010)	(0.031)	(0.005)
Laborer	0.044	-0.016	-0.026	-0.002
	(0.039)	(0.016)	(0.021)	(0.002)
Other	-0.095***	0.017***	0.070***	0.008***
	(0.026)	(0.002)	(0.023)	(0.003)

<sup>\*</sup> p<0.10, \*\* p<0.05, \*\*\* p<0.01. Standard errors are in parentheses.

**Table 4.** Marginal effects of the household member's economic well-being generalised ordered logit model.

	We don't have	We have	We can also	We can afford
	enough money	enough money	save a bit but	to buy certain
Category:	for food	for food and	not enough to	expensive
		clothes only	buy expensive	goods
			goods	
Variable		Fı	ıll	
Base occupational category (Subsistence farming)				
Farming as a business	-0.059***	0.014***	0.041***	0.004***
	(0.015)	(0.004)	(0.011)	(0.001)
Professional, i.e., doctor, teacher, nurse	-0.215***	-0.067***	0.242***	0.040***
	(0.018)	(0.023)	(0.032)	(0.009)
Shop owner	-0.096*	-0.048	0.076	0.068**
	(0.053)	(0.058)	(0.051)	(0.029)
Business owner	-0.158***	-0.021	0.128***	0.050***
	(0.027)	(0.033)	(0.032)	(0.016)
Laborer	0.022	-0.006	-0.015	-0.002
	(0.031)	(0.009)	(0.020)	(0.002)
Other	-0.101***	0.007*	0.084***	0.010***
	(0.021)	(0.004)	(0.021)	(0.003)
		Url	ban	
Base occupational category (Subsistence farming/Far	ming as a business)			
Professional, i.e., doctor, teacher, nurse	-0.136***	-0.099***	0.187***	0.048***
	(0.025)	(0.035)	(0.043)	(0.017)
Shop owner	-0.015	-0.004	0.017	0.003
	(0.060)	(0.020)	(0.067)	(0.012)
Business owner	-0.133***	-0.093***	0.181***	0.045***
	(0.024)	(0.032)	(0.041)	(0.016)
Laborer	0.017	0.003	-0.017	-0.003

	(0.044)	(0.007)	(0.043)	(0.007)
Other	-0.072**	-0.031*	0.085**	0.017*
	(0.028)	(0.019)	(0.037)	(0.009)
		Ru	ıral	
Base occupational category (Subsistence farming)				
Farming as a business	-0.066***	0.021***	0.041***	0.004***
	(0.017)	(0.006)	(0.011)	(0.001)
Professional, i.e., doctor, teacher, nurse	-0.240***	-0.062**	0.265***	0.037***
	(0.023)	(0.031)	(0.044)	(0.011)
Shop owner	-0.157***	-0.022	0.033	0.146***
	(0.061)	(0.073)	(0.067)	(0.056)
Business owner	-0.134***	-0.029	0.103***	0.060***
	(0.035)	(0.040)	(0.037)	(0.021)
Laborer	0.047	-0.025	-0.046	0.024
	(0.042)	(0.040)	(0.030)	(0.016)
Other	-0.096***	0.017***	0.072***	0.007***
	(0.026)	(0.003)	(0.023)	(0.003)

<sup>\*</sup> p<0.10, \*\* p<0.05, \*\*\* p<0.01.

<sup>^</sup>For the Urban area sample differentiating between subsistence farming and farming as a business led to three in-sample cases to have a predicted probability that is less than zero. However, increasing the number of observation in the reference category by merging these variables overcame this problem. Standard errors are in parentheses.

**Table 5.** A household member below poverty line model.

	A) Probit -	B) Probit -	C) Probit -	D) Probit -	E) Probit -	F) Probit
	Full sample	Urban area	Rural area	Full sample	Urban area	- Rural
						area
	Coef.	Coef.	Coef.	M.E.	M.E.	M.E.
Base occupational category (Subsistence farming)						
Farming as a business	-0.141***	-0.381***	-0.093	-0.050***	-0.138***	-0.029
	(0.054)	(0.141)	(0.059)	(0.019)	(0.050)	(0.018)
Professional, i.e., doctor, teacher, nurse	-0.981***	-1.372***	-0.857***	-0.376***	-0.346***	-0.320***
	(0.122)	(0.235)	(0.149)	(0.044)	(0.032)	(0.058)
Shop owner	-1.001***	-1.123***	-0.972***	-0.383***	-0.295***	-0.366***
	(0.176)	(0.363)	(0.203)	(0.062)	(0.053)	(0.078)
Business owner	-0.995***	-1.295***	-0.934***	-0.381***	-0.338***	-0.349***
	(0.101)	(0.226)	(0.114)	(0.036)	(0.034)	(0.044)
Laborer	-0.247**	-0.714***	-0.097	-0.092**	-0.223***	-0.032
	(0.103)	(0.217)	(0.121)	(0.040)	(0.053)	(0.041)
Other	-0.270***	-0.596***	-0.189*	-0.100***	-0.197***	-0.063*
	(0.084)	(0.181)	(0.097)	(0.032)	(0.051)	(0.034)
Male	-0.045	-0.181	0.001	-0.016	-0.067	0.000
	(0.047)	(0.112)	(0.052)	(0.017)	(0.042)	(0.017)
Age	-0.002	-0.005	-0.001	-0.001	-0.002	-0.000
	(0.002)	(0.004)	(0.002)	(0.001)	(0.002)	(0.001)
Single/Never married	-0.110*	-0.320**	-0.067	-0.040*	-0.114**	-0.021
	(0.057)	(0.146)	(0.062)	(0.021)	(0.049)	(0.020)
Attended school	-0.514***	-0.654***	-0.484***	-0.168***	-0.252***	-0.141***
	(0.061)	(0.164)	(0.067)	(0.018)	(0.064)	(0.017)
Urban area	-0.730***			-0.276***		
	(0.054)			(0.021)		
Region (Western)						
Central	-0.498***	-0.259*	-0.538***	-0.186***	-0.094*	-0.187***

	(0.057)	(0.146)	(0.063)	(0.022)	(0.051)	(0.024)
Eastern	0.476***	0.946***	0.370***	0.159***	0.358***	0.111***
	(0.053)	(0.134)	(0.058)	(0.016)	(0.049)	(0.016)
Northern	0.929***	1.008***	0.920***	0.272***	0.386***	0.236***
	(0.067)	(0.162)	(0.074)	(0.015)	(0.058)	(0.014)
Constant	1.098***	0.722**	1.020***			
	(0.105)	(0.287)	(0.112)			
Log likelihood	-2,436.47	-418.6011	-1,999.96	-2,436.47	-418.6011	-1,999.96
Probability				0.689462	0.350665	0.751487
Observations	4,869	883	3,986	4,869	883	3,986

<sup>\*</sup> p<0.10, \*\* p<0.05, \*\*\* p<0.01. When Age2 was included in the model, the coefficient of Age was not anymore statistically significant. Standard errors are in parentheses.

 Table 6. MMWS estimates.

	Household members' income circumstances	Household member's economic well-being	Poverty
	Coef.	Coef.	Coef.
Base occupational category (Subsistence farming)			
Farming as a business	0.518***	0.155*	-0.132**
	(0.105)	(0.086)	(0.064)
Professional, i.e., doctor, teacher, nurse	0.663*	1.230***	-0.833***
	(0.376)	(0.202)	(0.168)
Shop owner	0.985**	0.302	-0.640***
	(0.434)	(0.604)	(0.234)
Business owner	0.647**	0.832***	-0.940***
	(0.256)	(0.187)	(0.124)
Laborer	0.155	0.093	-0.320**
	(0.216)	(0.157)	(0.125)
Other	0.199	0.368**	-0.318***
	(0.190)	(0.148)	(0.115)
Controls	Yes	Yes	Yes
Log likelihood	-2175.6294	-4,156.84	-2,096.88
Observations	3,786	3,748	3,786

<sup>\*</sup> p<0.10, \*\* p<0.05, \*\*\* p<0.01. Standard errors are in parentheses.