

Integrated Care of Atrial Fibrillation Using the ABC (Atrial fibrillation Better Care) Pathway Improves Clinical Outcomes in Chinese Population: An Analysis From the Chinese Atrial Fibrillation Registry

OPEN ACCESS

Edited by:

Marco Proietti, University of Milan, Italy

Reviewed by:

Giulio Francesco Romiti, Sapienza University of Rome, Italy Pasquale Pignatelli, Sapienza University of Rome, Italy

*Correspondence:

Chang-Sheng Ma chshma@vip.sina.com

Specialty section:

This article was submitted to Cardiac Rhythmology, a section of the journal Frontiers in Cardiovascular Medicine

> Received: 21 August 2021 Accepted: 08 October 2021 Published: 18 November 2021

Citation:

Wang YF, Jiang C, He L, Du X, Sang CH, Long DY, Tang RB, Dong JZ, Lip GYH and Ma CS (2021) Integrated Care of Atrial Fibrillation Using the ABC (Atrial fibrillation Better Care) Pathway Improves Clinical Outcomes in Chinese Population: An Analysis From the Chinese Atrial Fibrillation Registry.

Front. Cardiovasc. Med. 8:762245. doi: 10.3389/fcvm.2021.762245 Yu-Feng Wang¹, Chao Jiang¹, Liu He¹, Xin Du^{1,2,3}, Cai-Hua Sang¹, De-Yong Long^{1,4}, Ri-Bo Tang¹, Jian-Zeng Dong¹, Gregory Y. H. Lip⁵ and Chang-Sheng Ma^{1*}

¹ Department of Cardiology, Beijing AnZhen Hospital, Capital Medical University, National Clinical Research Centre for Cardiovascular Diseases, Beijing, China, ² Heart Health Research Centre, Beijing, China, ³ The George Institute for Global Health, Faculty of Medicine, University of New South Wales, Sydney, NSW, Australia, ⁴ Centre for Cardiovascular Diseases, The First Affiliated Hospital of Zhengzhou University, Zhengzhou University, Henan, China, ⁵ Liverpool Centre for Cardiovascular Science, Liverpool Heart and Chest Hospital, University of Liverpool, Liverpool, United Kingdom

Background: "Atrial fibrillation Better Care" (ABC) pathway has been proposed to improve the management of patients suffered from atrial fibrillation (AF). This integrated or holistic management approach comprise of three aspects, including "A" Avoid stroke or Anticoagulation; "B" Better symptom control with rate or rhythm control strategies; "C" Cardiovascular risk factor and Concomitant diseases management. We aimed to confirm the beneficial evidence of ABC pathway compliance in a Chinese AF cohort.

Method and Results: From the Chinese Atrial Fibrillation registry (CAFR) dataset, a total of 19,187 non-valvular AF patients were enrolled, of which 4.365 (22.8%) were ABC pathway compliant (ABC compliance group). During a median follow-up of 4.1 \pm 1.8 years, The incident rate of all-cause death in ABC compliance group and non-ABC compliance group is 2.7 and 1.1 per 100 person-year (p < 0.001), the incident rate of ischemic stroke is 1.3 and 0.8% per 100 person-year (p < 0.001), the incident rate of composite outcome, which consist of all-cause death, ischemic stroke and intracranial hemorrhage, is 3.8 and 1.9 per 100 person-year (p < 0.001). On Cox multivariable analysis, ABC pathway shows an independently association with reduction of all-cause death [hazard ratio (HR) = 0.82; 95% confidence interval (CI) = 0.70–0.95] and the composite outcome (HR 0.86, 95% CI 0.76–0.96). The increasingly components of ABC integrated care compliance is associated with lower risk of all-cause death and composite events.

1

Conclusion: In a large cohort of Chinese AF patients, ABC pathway compliance shows an independently association with reduction of all-cause death and composite outcome of all-cause death, ischemic stroke and intracranial hemorrhage. Better compliance of ABC integrated care contributes to lower HR for adverse events.

Keywords: atrial fibrillation, ABC pathway, mortality, integrated care, comorbidity

INTRODUCTION

Atrial fibrillation (AF), which is a highly prevalent arrhythmia, has contributed to substantial cardiovascular death and cardiac morbidity from AF-related complications (1). Indeed, AF is associated with higher all-cause mortality (4.6% per year), only 10% of death is caused by stroke and nearly 50–60% attribute to other cardiovascular events (2, 3). Hence a comprehensive and integrated care method to management of AF and its associated comorbidities has been proposed to reduce these adverse outcomes (4, 5).

The Atrial fibrillation Better Care (ABC) pathway was introduced as an method to streamline the integrated or holistic management of AF (6). The ABC pathway has three main components: "A" refers to Avoid stroke with Anticoagulation, which means. optimizing stroke prevention with oral anticoagulation (OAC); "B" involves Better symptom management, i.e. improvement on symptom with rate or rhythm control by patient-centered symptom directed decisions; "C" applies to Cardiovascular risk factor and other Concomitant diseases management, including lifestyle modification (6).

Several studies have shown that the ABC pathway compliant management could reducing risk of adverse events (7-12) and this integrated pathway approach has also been recommended by 2020 ESC AF guidelines (13). Nonetheless, relatively few studies have investigated the impact of ABC pathway compliance in Asian countries, with the evidence derived from one cluster randomized trial (14) and one cohort study from Korea (9).

In China, nearly 7.9 million (about 2%) people suffer from atrial fibrillation (15). In addition, the anticoagulated rate and comorbidities control rate are quite low (6 and 4% respectively) (15, 16), thus comprehensive management seems to be urgent for Chinese population. However, the beneficial evidence of this kind of pathway remains limited in Chinese population. In this analysis derived from the Chinese Atrial Fibrillation registry (CAFR) dataset, we investigated if ABC pathway compliance is associated with reduced adverse events in a large Chinese cohort consisting of AF patients.

MATERIALS AND METHODS

This retrospective analysis was based on the Chinese Atrial Fibrillation registry (CAFR), which is the largest, observational, prospective, register of AF patients in China. Detailed introduction about CAFR has been previously published (17). In short, the CAFR dataset has consecutively enrolled patients with AF from 31 tertiary and non-tertiary hospitals in Beijing, China, with regular follow-up of every 6 months for

these patients. Pivotal data including demographic information, symptoms and signs related to AF, other comorbidities and related medication or procedures, physical examination and biochemical test results will be collected at baseline. Severe adverse events comprising the occurrence of death and other cardiovascular diseases will also be collected at each 6 month by specialized follow-up team and adjudicated by professional endpoints committee.

Patients who were older than 18 years and diagnosed by AF episode of more than 30 second documented by 12-lead electrocardiogram were qualified for inclusion. Exclusion criteria were listed as follows: (1) valvular AF, including any mechanical bioprosthetic valves, or moderate to severe mitral stenosis, (2) those who had no baseline data up to 6 months before enrollment, and (3) those who had missing data such as European Heart Rhythm Association (EHRA) symptom score. After all these selection procedures, we enrolled non-valvular AF patients amount to 19,187 in this ancillary study to confirm the beneficial evidence of the ABC compliance on clinical events of AF patients.

The ethics committees of Beijing Anzhen Hospital has approved CAFR study and all patients involved in this study were informed about the detailed information and signed up for participating consent form.

Definition of the ABC Pathway Compliant Group

Based on the current clinical guidelines (13), the ABC pathway was defined as follows:

"A—Avoid stroke"— patients with a CHA₂DS₂-VASc score of 0 in men or 1 in women not receiving OAC and those with a CHA₂DS₂-VASc score of at least 2 in men or 3 in women anticoagulated were considered as compliant with the "A" criterion. We also considered patients with a CHA₂DS₂-VASc score of 1 in men or 2 in women as "A" criterion compliant, no matter whether OAC were used. Others were recognized as "non-compliant" with the "A" criterion.

"B—Better symptom control"— Patients with no symptoms or mild symptoms having no influence on their daily life will be considered as EHRA I or II level. So "B compliance" refers to patients with EHRA score of I or II. Paitents with EHRA score of III or IV will be categorized as "non B compliance".

"C—Cardiovascular risk factor and other concomitant diseases optimization"— Cardiovascular diseases which is commonly associated with AF need to be treated with some specific medication or achieve standard goals. (1) for hypertension, baseline blood pressure ≤140/90 mmHg was considered as well-controlled. (2) for heart failure, we considered treatment with ACE inhibitors/angiotensin receptor blockers

and beta-blockers; (3) for coronary artery disease, treatment with angiotensin-converting enzyme (ACE) inhibitors, beta-blockers and statins; (4) for peripheral artery disease, treatment with statins; (5) for previous stroke/transient ischaemic attack, treatment with statins; (6) for diabetes mellitus, a fasting blood glucose of less than 7.0 mmol/L or glycosylated hemoglobin of less than 6.5% at baseline was considered as well-controlled. "C compliance" implies that all of these related concomitant diseases were either well-controlled or treated with suitable medication or both.

Paitents were identified as ABC pathway compliance if all of the components of ABC were fulfilled.

Outcomes Definition

The main events we assess in this study were all-cause motality, ischemic stroke, intracranial hemorrhage and a composite outcome of these three outcomes. Patients were followed from

the index date until the study outcomes occurred or at end of follow-up, whichever occurred first. We compared these clinical events between AF patients with ABC pathway compliance (ABC compliance group) and those without this intergrated care (non-ABC compliance group).

Statistical Analysis

Continuous variables were expressed as mean \pm standard deviation and compared by Student's t-test. Categorical variables were reported as frequency (percentage) and evaluated by Fisher's exact test or Pearson's chi-square test. We mainly analyzed the comparisons of clinical events between patients with and without ABC compliance. We also examined the association between total number of ABC compliance fulfilled and clinical events. We presented the cumulative incidences of clinical events by Kaplan–Meier curves and compared across the ABC and non-ABC group with the log rank test. Cox multivariable regression

TABLE 1 | Baseline characteristics according to the ABC compliance.

Age (years) 64.2 Age ≥75, n (%) 4,18 Female, n (%) 7,38 SBP(mmHg) 128. Body mass index (kg/m²) 25. AF type, n (%)	2 ± 12.0 37 (21.8) 39 (38.5) 3 ± 16.6 5 ± 3.5 79 (6.1) 82 (57.2)	$N = 43,65$ 62.4 ± 11.5 $633 (14.5)$ $1,500 (34.4)$ 120.0 ± 10.2 25.5 ± 3.6 $229 (5.3)$ $0.403 (67.0)$	$N = 14,822$ 64.7 ± 12.1 $3,554 (24.0)$ $5,889 (39.7)$ 130.5 ± 17.5 25.5 ± 3.5 $950 (6.4)$	<0.0001 <0.0001 <0.0001 <0.0001 0.0045
Age≥75, n (%) 4,18 Female, n (%) 7,38 SBP(mmHg) 128. Body mass index (kg/m²) 25. AF type, n (%)	37 (21.8) 39 (38.5) 3 ± 16.6 5 ± 3.5 79 (6.1) 82 (57.2)	$633 (14.5)$ $1,500 (34.4)$ 120.0 ± 10.2 25.5 ± 3.6 $229 (5.3)$	3,554 (24.0) 5,889 (39.7) 130.5 ± 17.5 25.5 ± 3.5	<0.0001 <0.0001 <0.0001 0.0045
Female, n (%) 7,38 SBP(mmHg) 128. Body mass index (kg/m²) 25. AF type, n (%)	39 (38.5) 3 ± 16.6 5 ± 3.5 79 (6.1) 82 (57.2)	1,500 (34.4) 120.0 ± 10.2 25.5 ± 3.6 229 (5.3)	5,889 (39.7) 130.5 ± 17.5 25.5 ± 3.5	<0.0001 <0.0001 0.0045
SBP(mmHg) 128. Body mass index (kg/m²) 25. AF type, n (%) 25.	3 ± 16.6 5 ± 3.5 79 (6.1) 82 (57.2)	120.0 ± 10.2 25.5 ± 3.6 $229 (5.3)$	130.5 ± 17.5 25.5 ± 3.5	<0.0001 0.0045
Body mass index (kg/m²) 25. AF type, n (%)	5 ± 3.5 79 (6.1) 82 (57.2)	25.5 ± 3.6 229 (5.3)	25.5 ± 3.5	0.0045
AF type, n (%)	79 (6.1) 82 (57.2)	229 (5.3)		
	82 (57.2)		950 (6.4)	0.0006
New onset 1.1	82 (57.2)		950 (6.4)	0.0006
1,1	, ,	0.400 (57.0)		0.0096
Paroxysmal 10,9		2,490 (57.0)	8,492 (57.3)	
Persistent/permanent 7,02	26 (36.6)	1,646 (37.7)	5,380 (36.3)	
eGFR < 60 (CKD-EPI), n (%)	76 (9.8)	224 (5.1)	1,652 (11.2)	< 0.0001
Current Smoking, n (%) 2,25	53 (11.7)	602 (13.8)	1,651 (11.1)	< 0.0001
RFCA (baseline), n (%) 8,64	14 (45.1)	1,910 (43.8)	6,734 (45.4)	0.0506
Comorbidities, n (%)				
Coronary artery disease 2,96	87 (15.5)	121 (2.8)	2,846 (19.2)	< 0.0001
Peripheral arterial disease 15	3 (0.8)	10 (0.2)	143 (1.0)	< 0.0001
Hypertension 12,2	50 (63.9)	2,231 (51.1)	10,019 (67.6)	< 0.0001
Heart failure 2,71	9 (14.2)	187 (4.3)	2,532 (17.1)	< 0.0001
Ischemic stroke or TIA 2,77	4 (14.5)	294 (6.7)	2,480 (16.7)	< 0.0001
Diabetes mellitus 4,58	38 (23.9)	570 (13.1)	4,018 (27.1)	< 0.0001
CHA_2DS_2 -VASc, mean \pm SD 2.5	5 ± 1.8	1.8 ± 1.3	2.7 ± 1.9	< 0.0001
HAS-BLED, mean \pm SD 1.8	3 ± 1.2	1.5 ± 0.9	1.9 ± 1.2	< 0.0001
Medication, n (%)				
Warfarin 8,18	86 (42.7)	2,162 (49.5)	6,024 (40.6)	< 0.0001
NOAC 4,15	50 (21.6)	749 (17.2)	3,401 (23.0)	< 0.0001
ACEI/ARB 6,53	31 (34.0)	1,291 (29.6)	5,240 (35.4)	< 0.0001
Beta-blocker 8,14	14 (42.5)	1,790 (41.0)	6,354 (42.9)	0.0288
	2 (4.4)	178 (4.1)	674 (4.6)	0.1858
	80 (39.0)	1,445 (33.1)	6,035 (40.7)	< 0.0001
·	6 (25.6)	802 (18.4)	4,114 (27.8)	<0.0001
	90 (11.9)	309 (71)	1,981 (13.4)	<0.00001

ABC, Atrial fibrillation Better Care; ACEI, angiotensin-converting-enzyme inhibitors; AF, Atrial Fibrillation; ARB, angiotensin receptor blockers; CHA2DS2-VASc, congestive heart failure, hypertension, age > 75 (doubled), diabetes mellitus, prior stroke or transient ischemic attack (doubled), vascular disease, age 65 to 74, female; eGFR, estimated glomerular filtration rate; HAS-BLED, uncontrolled hypertension, abnormal renal and/or hepatic function, stroke, bleeding history or predisposition, labile INR, elderly, drugs or excessive alcohol drinking; NOAC, non-vitamin K antagonist oral anticoagulant; SBP-systolic blood pressure; TIA, transient ischaemic attack.

model was employed to analyze the hazard ratios (HRs) for clinical outcomes according to ABC compliance and adjusted clinical variables in this model includes age, sex, BMI, AF-type, eGFR < 60, current smoking, RFCA, coronary artery disease, peripheral arterial disease, heart failure, hypertension, diabetes mellitus, and previous ischemic stroke/TIA. A two-side *p*-value of < 0.05 was considered significant. All Statistical analyses were performed using SAS programming version 9.4.

RESULTS

Among 19,187 patients enrolled in this study from CAFR dataset, 22.8% (n=4,365) was defined as "ABC compliance group" and 77.2% (n=14,822) was identified as "Non-ABC compliance group". Baseline characteristic of these two groups were presented in **Table 1**.

In comparison with non-ABC compliance group, the ABC compliance group were older (62.4 ± 11.5 vs. 64.7 ± 12.1 , p < 0.001), less likely to be female (34.3 vs.38.7% p < 0.001) and had a lower systolic blood pressure (120.0 ± 10.2 vs. 130.5 ± 17.5 , p < 0.001). The AF type in the ABC group was less likely to be new onset and paroxysmal AF. The ABC group also had a lower prevalence of comorbidities, including coronary artery disease, peripheral arterial disease, hypertension, heart failure, ischemic stroke or TIA, diabetes mellitus and chronic kidney disease (eGFR < 60), and were treated with less drugs.

TABLE 2 | Compliance with the ABC pathway and its components.

Study Groups	ABC Compliant [N (%)]	Non-compliant [N (%)]
A	12,499 (65.1)	6,688 (34.9)
В	14,021 (73.1)	5,166 (26.9)
C	9,347 (48.7)	9,840 (51.3)
Hypertension	6,034 (49.4)	6,189 (50.6)
Heart failure	562 (33.8)	1,101 (66.2)
Ischemic stroke or TIA	1,538 (55.4)	1,236 (44.6)
Diabetes mellitus	1,741 (43.5)	2,259 (56.5)
Coronary artery disease	740 (25.0)	2,219 (75.0)
Peripheral arterial disease	94 (61.4)	59 (38.6)
All ABC	4,365 (22.8)	14,822 (77.2)

A, avoid stroke; B, better symptoms management; C, cardiovascular and other comorbidities; ABC, the full ABC pathway compliance; TIA, transient ischaemic attack.

As expected, the ABC group had a lower mean CHA₂DS₂-VASc score (1.8 \pm 1.3 vs. 2.7 \pm 1.9, p < 0.001) and HAS-BLED score (1.5 \pm 0.9 vs. 1.9 \pm 1.2, p < 0.001) than the Non-ABC group. There was a borderline significant difference in the proportion of catheter ablation use between these two groups (p = 0.0506).

ABC Integrated Care Compliance

Specific compliance of patients involved in this study toward each components of the ABC care is shown in **Table 2**, as follows: 12,499 (65.1%) patients were managed in accordance with component "A", followed by rules of OAC use from the international guidelines; the "B" criterion was fulfilled in 14,021 (73.1%) patients, who has no or only mild complain of clinical symptoms and was evaluated as EHRA I-II score due to the comprehensive management; "C" criterion-compliance, which refers to optimally treatment of associated concomitant diseases by specific medication or achievement of standard goals on the basis of international guidelines, was established in 9,347 (48.7%). The compliance varied among these comorbidities, from peripheral arterial disease, up to 61.4%, to coronary artery disease, only 25.0%.

Clinical Outcomes

During a median follow-up of 4.1 \pm 1.8 years. ABC pathway performed a lower rates of all-cause death (2.7 vs. 1.1 per 100 person-years, p < 0.001), ischemic stroke (1.3 vs. 0.8 per 100 person-years, p < 0.001) and composite outcome (3.8 vs.1.9 per 100 person-years, p < 0.001) compared with no ABC compliance. Intracranial hemorrhage was not difference between these two groups (0.3 vs. 0.3 per 100 person-years, p = 0.8544) (**Table 3**).

The cumulative incidence of clinical outcomes including all-cause death, ischemic stroke and composite outcome were significantly lower in ABC compliance group compared with the non-ABC compliance group. No difference was found in the cumulative incidence of intracranial hemorrhage (**Figure 1**).

Cox multivariable regression analysis showed ABC compliance was independently associated with a lower risk of all-cause death (hazard ratio [HR], 0.82; 95% confidence interval [CI], 0.70–0.95) and composite outcome (HR, 0.86; 95% CI, 0.76–0.96). No significant association with stroke and intracranial hemorrhage were found in patients with ABC compliance care (HR, 0.87; 95% CI, 0.72–1.05 and HR, 1.22; 95% CI, 0.87–1.72, respectively) (**Table 4**).

Subgroup analysis present a consistent result that ABC compliance is associated with a lower risk of all cause death

TABLE 3 | Outcomes according to compliance with the ABC pathway.

	All patients	ABC group	Non-ABC group	P-value
	<i>N</i> = 19,187	N = 4,365	N = 14,822	
All-cause mortality, n (100 person-year)	1,871 (2.3)	212 (1.1)	1,659 (2.7)	<0.0001
Stroke, n (100 person-year)	939 (1.2)	150 (0.8)	789 (1.3)	< 0.0001
Intracranial hemorrhage, n (100 person-year)	213 (0.3)	49 (0.3)	164 (0.3)	0.8544
Composite outcome, n (100 person-year)	2,633 (3.4)	360 (1.9)	2,273 (3.8)	< 0.0001

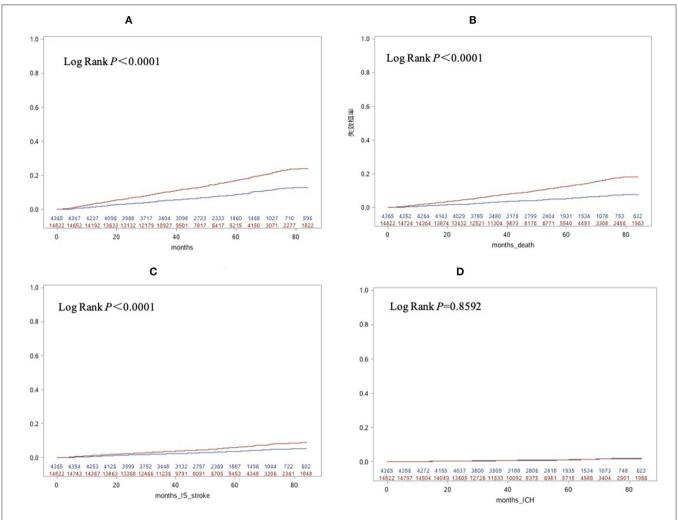


FIGURE 1 | Cumulative incidences of composite outcome (A), all-cause death (B), stroke (C) and intracranial hemorrhage (D) according to compliance with integrated care based on the Atrial fibrillation Better Care [ABC] pathway. Blue line, ABC group; Red line, Non-ABC group.

in patients with AF regardless of age, sex, CHA₂DS₂-VASC score, AF-type,eGFR<60, coronary artery disease, peripheral arterial disease, heart failure, hypertension, diabetes mellitus, and previous ischemic stroke/TIA (**Figure 2**).

Number of ABC Criteria Fulfilled and Clinical Outcomes

We examined the potential connection between fulfilled number of ABC component and adverse events. Adjusted Cox regression analysis showed that a higher numbers of ABC criteria fulfilled was independently associated with a progressively lower HRs of all-cause death and the composite outcome (**Figure 3**).

DISCUSSION

In this report from the CAFR Registry, we present novel data from a large observational cohort of Chinese AF patients, whereby clinical practice compliant with the ABC integrated care was associated with a significant lower risk in all-cause mortality

TABLE 4 | Regression models for the compliance of ABC in relation to outcomes

	Univariable		Multivariable	
	HR (95% CI)	p Value	HR (95% CI)	p Value
All-cause mortality	0.41 (0.35, 0.47)	<0.0001	0.82 (0.70, 0.95)	0.0096
Stroke	0.61 (0.51, 0.73)	< 0.0001	0.87 (0.72, 1.05)	0.1356
Intracranial hemorrhage	0.97 (0.70, 1.33)	0.8409	1.22 (0.87, 1.72)	0.2468
Composite outcome	0.50 (0.45, 0.56)	<0.0001	0.86 (0.76, 0.96)	0.0102

Hazard ratios are adjusted for age, sex, BMI, AF-type, eGFR < 60, Current Smoking, RFCA, Coronary artery disease, Peripheral arterial disease, heart failure, hypertension, diabetes mellitus, and previous ischemic stroke/TIA.

and composite outcome of all-cause death, ischemic stroke and intracranial hemorrhage. Moreover, with more components of

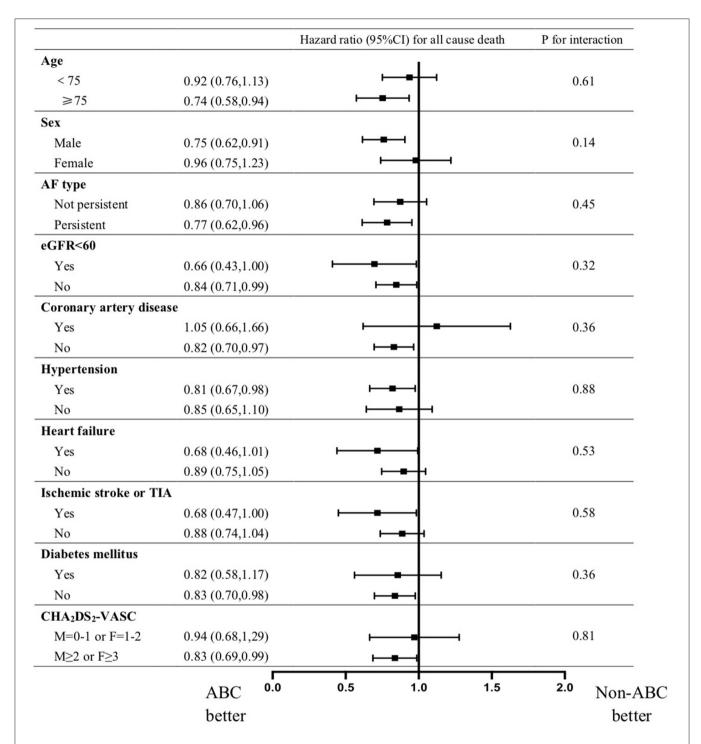
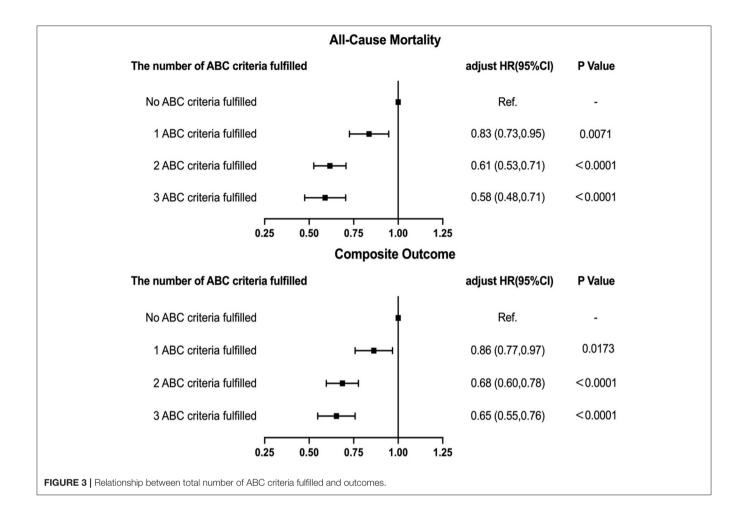


FIGURE 2 | Forest plots presenting subgroup analysis for hazard ratio of all cause death for ABC compared with non-ABC group. Hazard ratios are adjusted for age, sex, BMI, AF-type, eGFR < 60, Current Smoking, RFCA, Coronary artery disease, Peripheral arterial disease, heart failure, hypertension, diabetes mellitus, and previous ischemic stroke/TIA.

ABC pathway criteria fulfilled, the risk of all-cause mortality and composite outcome was progressively lower.

The favorable impact resulting from comprehensive care and integrated method to AF management is reported in a randomized control trial and various

real-world evidence studies (18, 19), although relatively limited data come from large Asian cohorts. The ABC pathway, which provides a simple, effective, and easily operationalizable integrated pr holistic AF management for patients and their carers, satisfies these demand and was



recommended by the 2020 European Society of Cardiology guidelines (13).

Previous studies have shown that therapies compliant with the holistic care (ABC compliance group) were associated with a significantly lower all-cause death and the composite outcome consisting of cardiovascular motality, myocardial infarction, ischemic stroke, total hospitalizations and major bleeding, compared with non-ABC compliant group (7-12). Also, a system review and a meta-analysis have revealed an obvious risk reduction in ABC group despite the variation including population selection, definition of ABC and clinical outcomes among these studies (20, 21). Our findings are consistent with the foregoing studies presenting lower hazard of all-cause death and the composite outcome in patients compliant with ABC care in comparsion to those without ABC pathway. The result that the risk of all-cause mortality and composite outcome was progressively lower with more components of ABC pathway criteria fulfilled was also found in other similar studies, which further points to an important lesson that a larger clinical benefit would accrue to those who were increasingly adherent to the ABC pathway management (7, 9, 10).

In our study, Cox regression did not present a significant lower risk in ischemic stroke and intracranial hemorrhage, and the similar result was also reported in other studies, including a recent randomized controlled trial (7, 10, 14). We hypothesized that these results may be caused by the relatively low incidence of stroke and intracranial hemorrhage events compared with other cohort studies, and the poor control of anticoagulation observed from Asian cohorts (22, 23) as nearly 50% of AF patients were prescribed warfarin in our study.

As the original cohort, from which the data were derived, represents the largest observational study for AF management in China, the results we presented are indicative of contemporary AF management nationwide in comparsion to previous studies exploring the beneficial evidence of ABC compliance approach that confined in limited cohorts, or those which were involved with patients from other countries (7–9). Moreover, this cohort comprises of the largest number of patients with ABC compliance management, presenting reliable results in relation to the amount of patients and events.

LIMITATIONS

As an observational study, there are some limitations to be considered. Almost half of AF patients using warfarin

in this cohort, and the lack of TTR data remains the efficiency of anticoagulation unknown, leading to some bias of the correlation of ABC adherent care and clinical outcomes. Even though the multivariable COX regression analysis presented an significant association between ABC compliance and reduced risk of these adverse events, some other related factors were not involved, including the presence of other concomitant diseases not available at baseline in this study or mentioned as part of the "C" criterion. Also, we have limited information on individual adherence and persistence to medication as well as the lack of a formalized approach to the evaluation of pharmacological treatment.

Finally, given the nature of the observational study, our data could only describe associations rather than demonstrate causality. Even if a large number of covariates have been adjusted in the the multivariable analysis, it seems to be unreasonable to make an inference of causality with the differences at baseline characteristics between the ABC group and non-ABC group. Hence, prospective studies with adequate power are needed to further confirm our findings.

CONCLUSIONS

In a large cohort of Chinese AF patients, ABC integrated management presents a significant association with a reduced risk for all-cause motality and composite outcome of all-cause death, ischemic stroke and intracranial hemorrhage. With higher number of the components of ABC compliance fulfilled, the risk of clinical events was progressively lower.

An increasing number of ABC criteria fulfilled was associated with a progressively lower risk of adverse clinical outcomes.

REFERENCES

- Odutayo A, Wong CX, Hsiao AJ, Hopewell S, Altman DG, Emdin CA. Atrial fibrillation and risks of cardiovascular disease, renal disease, and death: Systematic review and meta-analysis. BMJ. (2016) 354:i4482. doi: 10.1136/bmj.i4482
- Gomez-Outes A, Lagunar-Ruiz J, Terleira-Fernandez AI, Calvo-Rojas G, Suarez-Gea ML, Vargas-Castrillon E. Causes of death in anticoagulated patients with atrial fibrillation. *J Am Coll Cardiol*. (2016) 68:2508– 21. doi: 10.1016/j.jacc.2016.09.944
- 3. Fauchier L, Villejoubert O, Clementy N, Bernard A, Pierre B, Angoulvant D, et al. Causes of death and influencing factors in patients with atrial fibrillation. *Am J Med.* (2016) 129:1278–87. doi: 10.1016/j.amjmed.2016. 06.045
- Kirchhof P. The future of atrial fibrillation management: integrated care and stratified therapy. Lancet. (2017) 390:1873– 87. doi: 10.1016/S0140-6736(17)31072-3
- Kotecha D, Breithardt G, Camm AJ, Lip GYH, Schotten U, Ahlsson A, et al. Integrating new approaches to atrial fibrillation management: the 6th afnet/ehra consensus conference. *Europace*. (2018) 20:395–407. doi: 10.1093/europace/eux318
- Lip GYH. The abc pathway: an integrated approach to improve af management. Nat Rev Cardiol. (2017) 14:627– 8. doi: 10.1038/nrcardio.2017.153

DATA AVAILABILITY STATEMENT

The original contributions presented in the study are included in the article, further inquiries can be directed to the corresponding author.

ETHICS STATEMENT

The studies involving human participants were reviewed and approved by the Ethics Committees of Beijing Anzhen Hospital. The patients/participants provided their written informed consent to participate in this study.

AUTHOR CONTRIBUTIONS

Y-FW wrote this paper with help of other professors, including making study design, analyzing data, and revising this article. All authors contributed to the article and approved the submitted version.

FUNDING

This work was supported by the National Key Research and Development Program of China (Grant Numbers: 2018YFC1312501 and 2017YFC0908803) and the National Natural Science Foundation of China (82103904). The construction of the Chinese Atrial Fibrillation Registry was also supported by grants from Bristol-Myers Squibb, Pfizer, Johnson & Johnson, Boehringer-Ingelheim, and Bayer.

ACKNOWLEDGMENTS

This study was based on data from CAFR. We would like to thank the CAFR investigators for assistance in the data collection.

- Proietti M, Lip GYH, Laroche C, Fauchier L, Marin F, Nabauer M, et al. Relation of outcomes to abc (atrial fibrillation better care) pathway adherent care in european patients with atrial fibrillation: An analysis from the esc-ehra eorp atrial fibrillation general long-term (afgen lt) registry. *Europace*. (2021) 23:174–83. doi: 10.1093/europace/euaa274
- Gumprecht J, Domek M, Proietti M, Li YG, Asaad N, Rashed W, et al. Compliance of atrial fibrillation treatment with the atrial fibrillation better care (abc) pathway improves the clinical outcomes in the middle east population: a report from the gulf survey of atrial fibrillation events (safe) registry. J Clin Med. (2020) 9:1286. doi: 10.3390/jcm9051286
- Yoon M, Yang PS, Jang E, Yu HT, Kim TH, Uhm JS, et al. Improved population-based clinical outcomes of patients with atrial fibrillation by compliance with the simple abc (atrial fibrillation better care) pathway for integrated care management: a nationwide cohort study. *Thromb Haemost*. (2019) 119:1695–703. doi: 10.1055/s-0039-1693516
- Proietti M, Romiti GF, Olshansky B, Lane DA, Lip GYH. Improved outcomes by integrated care of anticoagulated patients with atrial fibrillation using the simple abc (atrial fibrillation better care) pathway. *Am J Med.* (2018) 131:1359–66 e1356 doi: 10.1016/j.amjmed.2018.06.012
- Pastori D, Pignatelli P, Menichelli D, Violi F, Lip GYH. Integrated care management of patients with atrial fibrillation and risk of cardiovascular events: the abc (atrial fibrillation better care) pathway in the athero-af study cohort. *Mayo Clin Proc.* (2019) 94:1261–7. doi: 10.1016/j.mayocp.2018. 10.022

- Proietti M, Romiti GF, Olshansky B, Lane DA, Lip GYH. Comprehensive management with the abc (atrial fibrillation better care) pathway in clinically complex patients with atrial fibrillation: a post hoc ancillary analysis from the affirm trial. *J Am Heart Assoc.* (2020) 9:e014932. doi: 10.1161/JAHA.119.014932
- Hindricks G, Potpara T, Dagres N, Arbelo E, Bax JJ, Blomstrom-Lundqvist C, et al. 2020 esc guidelines for the diagnosis and management of atrial fibrillation developed in collaboration with the european association for cardio-thoracic surgery (eacts). Eur Heart J. (2021) 42:373–498. doi: 10.1093/eurhearti/ehaa612
- Guo Y, Lane DA, Wang L, Zhang H, Wang H, Zhang W, et al. Mobile health technology to improve care for patients with atrial fibrillation. *J Am Coll Cardiol.* (2020) 75:1523–34. doi: 10.1016/j.jacc.2020.01.052
- Du X, Guo L, Xia S, Du J, Anderson C, Arima H, et al. Atrial fibrillation prevalence, awareness and management in a nationwide survey of adults in china. *Heart*. (2021) 107:535–41. doi: 10.1136/heartjnl-2020-317915
- Jiang C, Lan DH, Du X, Geng YP, Chang SS, Zheng D, et al. Prevalence of modifiable risk factors and relation to stroke and death in patients with atrial fibrillation: a report from the china atrial fibrillation registry study. J Cardiovasc Electrophysiol. (2019) 30:2759–66. doi: 10.1111/jce. 14231
- Du X, Ma C, Wu J, Li S, Ning M, Tang R, et al. Rationale and design of the chinese atrial fibrillation registry study. *BMC Cardiovasc Disord*. (2016) 16:130. doi: 10.1186/s12872-016-0308-1
- Hendriks JM, de Wit R, Crijns HJ, Vrijhoef HJ, Prins MH, Pisters R, et al. Nurse-led care vs. usual care for patients with atrial fibrillation: results of a randomized trial of integrated chronic care vs. routine clinical care in ambulatory patients with atrial fibrillation. Eur Heart J. (2012) 33:2692– 9. doi: 10.1093/eurheartj/ehs071
- Nieuwlaat R, Olsson SB, Lip GY, Camm AJ, Breithardt G, Capucci A, et al. Guideline-adherent antithrombotic treatment is associated with improved outcomes compared with undertreatment in high-risk patients with atrial fibrillation. The euro heart survey on atrial fibrillation. *Am Heart J.* (2007) 153:1006–12. doi: 10.1016/j.ahj.2007.03.008
- Stevens D, Harrison SL, Kolamunnage-Dona R, Lip GYH, Lane DA. The atrial fibrillation better care pathway for managing atrial fibrillation: a review. *Europace*. (2021) 23:1511–27. doi: 10.1093/europace/euab092

- 21. Romiti GF, Pastori D, Rivera-Caravaca JM, Ding WY, Gue YX, Menichelli D, et al. Adherence to the 'atrial fibrillation better care' pathway in patients with atrial fibrillation: impact on clinical outcomes-a systematic review and meta-analysis of 285,000 patients. *Thromb Haemost*. (2021). doi: 10.1055/a-1515-9630. [Epub ahead of print].
- Singer DE, Hellkamp AS, Piccini JP, Mahaffey KW, Lokhnygina Y, Pan G, et al. Impact of global geographic region on time in therapeutic range on warfarin anticoagulant therapy: data from the rocket af clinical trial. *J Am Heart Assoc.* (2013) 2:e000067. doi: 10.1161/JAHA.112.000067
- Shimada YJ, Yamashita T, Koretsune Y, Kimura T, Abe K, Sasaki S, et al. Effects of regional differences in asia on efficacy and safety of edoxaban compared with warfarin-insights from the engage af-timi 48 trial. Circ J. (2015) 79:2560-7. doi: 10.1253/circj.CJ-15-0574

Conflict of Interest: C-SM has received honoraria from Bristol-Myers Squibb, Pfizer, Johnson & Johnson, Boehringer-Ingelheim, and Bayer for giving lectures. J-ZD has received honoraria from Johnson & Johnson for giving lectures. GL has served as a Consultant and Speaker for BMS/Pfizer, Boehringer Ingelheim, and Daiichi-Sankyo.

The remaining authors declare that the research was conducted in the absence of any commercial or financial relationships that could be construed as a potential conflict of interest.

Publisher's Note: All claims expressed in this article are solely those of the authors and do not necessarily represent those of their affiliated organizations, or those of the publisher, the editors and the reviewers. Any product that may be evaluated in this article, or claim that may be made by its manufacturer, is not guaranteed or endorsed by the publisher.

Copyright © 2021 Wang, Jiang, He, Du, Sang, Long, Tang, Dong, Lip and Ma. This is an open-access article distributed under the terms of the Creative Commons Attribution License (CC BY). The use, distribution or reproduction in other forums is permitted, provided the original author(s) and the copyright owner(s) are credited and that the original publication in this journal is cited, in accordance with accepted academic practice. No use, distribution or reproduction is permitted which does not comply with these terms.